

Tax Expenditure Analysis

Fiscal Years 2008-2010

ERNIE FLETCHER

Governor, Commonwealth of Kentucky

Office of State Budget Director



TABLE OF CONTENTS

List of Figures and Tables	ii
Executive Summary	1
Introduction	7
Tax Expenditure Summit - An Overview	13
Summary Tables of Tax Expenditures	31
Alcoholic Beverage Taxes	43
Bank Franchise Tax	47
Coal Severance and Processing Tax	51
Corporation Income Tax	55
GasolineTax	69
Individual Income Tax	73
Inheritance and Estate Tax	95
Insurance Premiums Tax	
Limited Liability Entity Tax	107
Liquefied Petroleum Gas Tax	113
Motor Vehicle Usage Tax	115
Natural Resources Severance and Processing Tax	
Property Taxes	127
Sales and Use Tax	139
Exemptions for Farmers	
Exclusion of Services	159
Special Fuels Tax	163
Tobacco Tax	167
Earmarked Funds	171

List of Figures & Tables

Figures: General Fund Overview	11
Road Fund Overview	
Allocation of Property Tax Receipts for FY07	28
Tables: Summary of Tax Expenditures	32
By Tax Type	32
By Program	38
1. Total Alcoholic Beverage Tax Expenditures	44
2. Total Bank Franchise Tax Expenditures	48
3. Total Coal Severance and Processing Tax Expenditures	52
4. Corporation Income Tax Rates	56
5. Total Corporation Income Tax Expenditures	58
6. Total Gasoline Tax Expenditures	70
7. Individual Income Tax Rates	74
8. Total Individual Income Tax Expenditures	75
9. Total Inheritance and Estate Tax Expenditures	97
10. Total Insurance Premiums Tax Expenditures	04
11. Total Limited Liability Entity Tax Expenditures	08
12. Total Liquefied Petroleum Gas Tax Expenditures	14
13. Total Motor Vehicle Usage Tax Expenditures	16
14. Total Natural Resources Severance & Processing Tax Expenditures	24
15. Total Property Tax Expenditures	29
16. Total Sales and Use Tax Expenditures	41
17. Subtotal for Farming Tax Expenditures	55
18. Total for Excluded Services	59
19. Total Special Fuels Tax Expenditures	64
20. Total Tobacco Tax Expenditures	69

Executive Summary

The purpose of a Tax Expenditure Analysis is to quantify and catalog specific tax reductions that have been granted in statute. An item is determined to be a tax expenditure if the tax revenue associated with that item is reduced because of a specific statute.

Direct budgetary expenditures are made by distributing funds actually collected by the Commonwealth, while tax expenditures are made by granting preferential tax treatment that allows the targeted recipient to retain dollars that would otherwise be paid in taxes to the Commonwealth.

Direct expenditures are evaluated during each budget cycle, and are approved, adjusted, or rejected during the budget process. Tax expenditures, however, are evaluated and approved only when a statutory preference is enacted. There is no process to review or periodically re-evaluate tax expenditures once they are passed and placed in statute except by this Tax Expenditure Analysis.

This report itemizes tax expenditures using multiple displays and assists in a biennial review of the expenditures. The report briefly explains each tax containing tax expenditures and quantifies the amount of potential tax revenue that is foregone because of the statutory implementation of these expenditures.

Tax expenditures function in different ways to accomplish the intended goals. For example, a sales tax exemption almost always results in some product being sold without the sales tax or transaction tax being assessed and collected. The lack of this collection results in a lower net cost to the purchaser and lower revenues to the Commonwealth. An individual income tax exemption will usually result in lower amounts of tax withheld from employees and a correspondingly lower remittance to the Commonwealth. Corporate tax expenditures usually result in lower direct payments from businesses. Tax expenditures cover these and many more taxes. Whatever the expenditure may be and whatever the tax type involved, tax revenues are directly decreased because of these statutory exemptions.

The following list outlines each major tax type containing tax expenditures, with a brief description of the tax and an estimate of the amount of potential tax revenue not collected because of the tax expenditures related to that tax.

Summary of Tax Expenditures for the Major Taxes

- ❖ Alcoholic Beverage Taxes Various taxes are assessed on all types of alcoholic beverages. First assessed in 1936, rates vary significantly based on the type of beverage and the percent of alcohol the beverage contains. The tax is paid by the wholesaler or distributor of the product. For FY07, alcoholic beverage taxes generated \$102.2 million in Kentucky. Tax expenditures within these tax types are estimated at \$865,000 for FY08.
- ❖ Bank Franchise Tax Assessed on financial institutions engaging in business in Kentucky, this tax was enacted during the 1996 Regular Session of the General Assembly. For FY 07, this tax generated \$63.9 million. While there are two tax credits available to financial institutions, to date, no credits have been taken.
- ❖ Coal Severance and Processing Tax Assessed on the severance (removal) and processing of coal, this tax was first utilized in 1972. The tax is assessed at the rate of 4.5 percent of the gross value of the coal, with a minimum of fifty cents per ton. The tax is assessed against the entity severing or processing the coal. For FY07, this tax generated \$222.0 million. Tax expenditures for this tax type are estimated at \$24.3 million for FY08.
- ❖ Corporation Income Tax Income tax was first assessed in 1936, on the net income attributable to Kentucky. Current rates of tax range from 4 percent to 6 percent of net income for tax years beginning on or after January 1, 2007. For FY07, the corporation income tax generated \$988.1 million. Tax expenditures for these taxes are estimated at \$312.7 million for FY08.
- ❖ Gasoline Tax First levied in 1920, this tax is assessed on gallons of gasoline sold in Kentucky. The floor of the gasoline rate is 17.1 cents per gallon; if the wholesale price rises above \$1.342, the tax rate will rise. For FY07, this tax generated \$397.6 million. Tax expenditures for this tax are estimated at \$11.6 million for FY08.
- ❖ Individual Income Tax First imposed in 1936, this tax has been the most productive revenue source in Kentucky. Beginning in 2005, a restructuring of the graduated rates occurred to apply a rate of 5.8 percent to net income over \$8,000 but less than \$75,000; the top 6 percent rate applies to

net income over \$75,000. Additionally, pass-through entities were taxed at the entity level for 2005 and 2006, further reducing individual income tax receipts. For 2007 and the following years, this aspect was reversed and Kentucky once again conforms to the Federal pass-through treatment. For FY07, this tax generated \$3.0 billion. Tax expenditures for this tax are estimated at \$2.6 billion for FY08.

- ❖ Inheritance and Estate Tax First adopted in 1906, this tax is assessed against the value transferred from the estates of deceased Kentuckians. The tax rate and the amount subject to tax are based on the "class" of the beneficiary. For FY07, this tax generated \$43.6 million. Tax expenditures for this tax are estimated at \$75.0 million for FY08.
- ❖ Insurance Premiums Taxes First adopted in 1942, this tax is assessed on the receipts of premiums collected by insurance companies in the Commonwealth. The rate of taxation varies according to type of insurer, with different rates for life insurers, insurers other than life, and captive insurers (licensed insurers owned by a business entity and offering insurance only to their owners). Tax expenditures for these taxes are estimated to total \$16.5 million in FY08.
- ❖ Limited Liability Entity Tax Enacted during the 2006 Extraordinary Session of the General Assembly, this tax applies to all entities which provide limited liability to their owners and is assessed for the privilege of doing business in Kentucky. This new tax applies to taxable periods beginning on or after January 1, 2007, therefore, limited receipts were realized during FY 07. Tax expenditures for this are estimated to total \$132.4 million in FY08.
- ❖ Liquefied Petroleum Gas Tax Implemented in 1960 as a "companion" to the gasoline tax, this tax is assessed on gallons sold. The floor of the tax rate is 17.1 cents per gallon; if the wholesale price rises above \$1.342, the tax rate will also rise. For FY07, this tax generated \$0.2 million; tax expenditures for this tax are estimate at \$3,000 for FY08.
- ❖ Motor Vehicle Usage Tax First assessed in 1936, the current tax rate is 6 percent of the retail price of motor vehicles. Many people think of this tax as a "sales" tax, but the tax is assessed for the privilege of using a motor vehicle upon the public highways of the Commonwealth. As such, the

- proceeds are deposited in the Road Fund. For FY07, this tax generated \$411.3 million; tax expenditures are estimated at \$92.9 million for FY08.
- ❖ Natural Resources Severance and Processing Tax First assessed in 1980, taxes are levied against the gross value of all minerals severed or processed in Kentucky, excluding coal and oil. For FY07, these taxes generated \$47.2 million; tax expenditures are estimated at \$6.5 million for FY08.
- ❖ *Property Taxes* Kentucky has levied a property tax since becoming a Commonwealth on June 1, 1792. Property is assessed at its fair market value; rates vary depending upon the type of property. For FY07, property taxes generated \$492.5 million; tax expenditures are estimated at \$307.1 million for FY08.
- ❖ Sales and Use Tax The sales and use tax was first levied in its current form in 1960. The tax is collected on retail sales within the state, at a rate of 6 percent of the sales price. For FY07, this tax generated \$2.8 billion; tax expenditures are estimated at \$2.3 billion for FY08.
- ❖ Special Fuels Tax This tax includes fuels other than gasoline that are used in motor vehicles. The floor of the special fuels rate is 14.1 cents per gallon; if the wholesale price rises above \$1.342, the tax rate will also rise. For FY07, this tax generated \$141.4 million; tax expenditures for this tax are estimated at \$67.7 million for FY08.
- ❖ Tobacco Taxes The cigarette tax is a tax on each pack of cigarettes and was first assessed in 1936. The per-pack rate currently totals thirty cents and is composed of the original excise tax of three cents and a surtax of twenty-seven cents. The other tobacco products tax includes taxes on loose tobacco, cigars, snuff, and other miscellaneous tobacco products. The unit value tax differs depending on the product. All tobacco taxes are paid by the wholesaler. For FY07, tobacco taxes generated \$177.4 million. The tax expenditures associated with these taxes are estimated at \$1.3 million for FY08.
- ❖ Earmarked Funds These items are included for informational purposes only. They have a negative impact on the General Fund, but are technically not a tax expenditure since the tax is still collected from the taxpayer. Iden-

EV/ 00

tified earmarked funds that are not deposited into the General Fund are estimated at \$40.3 million for FY08.

This is the second edition of the report within which a view of tax expenditures by program has been included. Many of the expenditures could be placed in multiple categories. This depiction considers the primary purpose or use of the expenditure and accordingly places the expenditure within that category. The following list outlines the major program categories, subcategories and an estimated of the amount of potential tax revenue not collected because of the tax expenditures related to the purpose.

Summary of Tax Expenditures by Program (\$ millions)

	FY 08	FY 09	FY 10
Agriculture	239.479	248.197	258.218
Agricultural Development	207.920	215.636	224.654
Equine Industry Support	31.559	32.561	33.564
Business	1,582.417	1,673.772	1,728.481
Banking Support	7.140	7.580	7.900
Economic Development	105.950	109.050	111.650
Energy Development and Coal Industry Support	376.971	413.846	429.828
Existing Business Support	822.651	859.692	885.622
Job Development	147.635	155.635	161.835
Natural Resources	10.580	10.810	11.010
Transportation Industry Support	111.490	117.159	120.636
Human Resources	3,117.949	3,282.729	3,484.512
Education Support	31.000	32.700	36.200
Family Support	372.300	383.800	396.700
Health Care Support	907.289	989.139	1,075.792
Housing Development	501.300	531.100	563.100
Income Maintenance	689.160	709.490	725.220
Retirement Support	616.900	636.500	687.500
Government	381.740	392.737	408.109
Federal Government Support	10.800	10.900	10.900
Intergovernmental Transfers	12.000	12.600	13.200
Military Support	32.220	33.390	34.650
State and Local Government Support	326.720	335.847	349.359
Social Services	646.184	650.744	676.290
Charitable Organization Support	559.061	584.649	610.114
Community Development	47.891	26.563	26.644
Environmental Conservation and Historic Preservation	39.232	39.532	39.532

What are tax expenditures?

Tax expenditures are provisions such as special exemptions, exclusions, deductions, credits, deferrals, and preferential rates in tax law that result in a loss of tax revenue. House Bill 380 enacted by the 2006 General Assembly defines the term "tax expenditure" to mean an exemption, exclusion or deduction from the base of a tax, a credit against the tax, a deferral of a tax, or a preferential tax rate.

Tax expenditures differ from normal budget expenditures in that normal budget expenditures are explicitly appropriated on an annual or biennial basis as part of the budgetary process. Tax expenditures are approved by the legislature and then become a permanent part of a state's tax laws, often without being routinely reviewed to determine fiscal impacts. As a result, tax expenditures have a tendency to become an increasingly larger part of state government expenditures without explicit approval by succeeding legislatures.

Not all deductions and exemptions allowed under the laws are classified as tax expenditures. Tax expenditures are best described as deviations from the "normal" or "appropriate" tax structure. For example, income tax is normally levied on income, after reducing for the expenses incurred to produce that income. Consequently, most business expenses are not tax expenditures. However, income that is exempted because of special circumstances, such as retirement income, would be considered a tax expenditure. Similarly, sales tax is usually levied on retail sales of tangible property. Therefore the failure to tax sales for resale, wholesale sales, or sales of certain services does not create a tax expenditure.

Why publish a tax expenditure report?

Tax expenditures are increasingly used to encourage certain kinds of behavior or to provide financial aid to taxpayers in certain circumstances. Major objectives include economic development, equity, fiscal responsibility, and tax reform. The unintended result is an increase in the complexity of the tax laws. Individual taxpayers as well as tax experts have found it difficult to keep informed of these many changes. In many cases, these decisions lead to less similarity between state and federal laws and ultimately

to even more complexity. When such provisions are enacted, the resulting tax loss reduces the revenue available to fund other programs, unless tax rates are raised or new taxes are enacted to compensate for the loss.

Unlike direct appropriations, which must be continuously reviewed and approved by the General Assembly to remain in effect, tax expenditures are usually not included in this review process. As a result, programs funded through tax expenditures receive priority funding over all other programs. In all probability, many "tax expenditure" programs would not receive the same priority if they had to compete with "direct funding" programs.

A tax expenditure analysis can be used to evaluate the cost to state government of the many programs funded through tax expenditures. This analysis identifies, quantifies where possible, and explains many of the Kentucky tax expenditures. When possible, estimates of the costs of the tax expenditures were developed from information contained on taxpayers' Kentucky tax returns, the most reliable source for data. In many cases, however, other necessary information is not reflected on tax returns or the data is not captured. For these tax expenditures, alternative sources were used, including Bureau of the Census statistics, federal tax expenditure estimates, Bureau of Labor Statistics data, information from federal tax returns, and other studies.

Whenever possible, an estimate of the expected value or cost of the tax expenditure is included in this report. However, there are some tax expenditures that cannot be reliably quantified, whether from conflicting data or lack of data. When this situation occurs, the value of the expenditure is reported as:

- "Minimal" if its value is expected to be below \$1 million; or
- "Substantial" if its value is expected to be above \$1 million.

The value of this analysis is not so much for potential revenue estimating purposes, but to give a description of Kentucky's tax expenditures and their estimated impact in terms of lost General Fund and Road Fund revenue for a specific time period. The estimates for each tax expenditure contained in this analysis were made independently, with the assumption that all other provisions of the tax laws remained unchanged and that taxpayer behavior remained constant. This was done because the analysis attempts to measure the costs of the expenditures as they exist and not what would happen if one or more were repealed. This analysis should not be viewed as an estimate of the impact of repealing one or more tax expenditures since the estimated cost of the expenditure(s) may not necessarily equal the increased revenue resulting from repeal. Similarly, the costs of two or more expenditures cannot be added together to produce the impact of simultaneous repeal, because each was computed without regard to the others. Due to graduated rates or other factors, the combined impact may be more or less than the sum of the individual tax expenditure amounts.

A number of states regularly compile tax expenditure reports and many have just started issuing the report in recent years. The information provided by such studies could assist policymakers in devising a fairer tax structure.

This report catalogs or aggregates the various tax expenditures by tax type, to provide a more concise listing for quicker reference and comparison. Also included is a catalog of tax expeditures organized by programmatic area, to allow the reader to observe how various social goals are advanced through tax expenditure.

How to Read This Report

This report also contains the traditional method of identifying each expenditure by statutes, with an estimate of the impact of that particular item, whether deduction, credit, exemption, rate reduction or other means utilized to alter or reduce a taxpayer's liability. Each identified tax type includes the following sections:

- *Background* a brief history of the tax;
- Current rate structure how the tax is assessed and in what amount;
- ◆ *Tax base* who owes the tax, who is assessed, or who collects the tax; and,
- *Tax due* how, when, and where the tax is paid.

The summary tables are provided within the report as a reference to quickly find amounts associated with a particular expenditure. In addition to reflecting tax expenditures by tax type, the summary tables also depict the expenditures by purpose or use of the tax expenditures.

This report continues to quantify the exemption of certain services from sales tax even though these exemptions are not considered a tax expenditure. A list of specific services and the estimated costs can be found on pages 160-162 of this report.

Some taxes are allocated to a particular fund or purpose. These items are not listed as tax expenditures. Rather, these allocations are listed under the heading "Earmarked Funds" and can be found on pages 171-175.

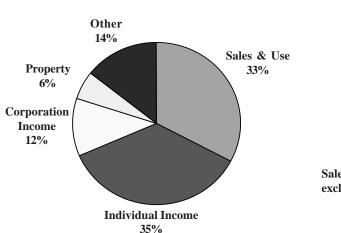
The Office of State Budget Director welcomes your comments and any questions you may have about this report. We wish to extend our appreciation to Marian Davis and John May who were Commissioners for the Department of Revenue during the research stage of this publication, and to the many members from their staff who participated in the data collection process of this project. Without their assistance, this publication would not have been possible:

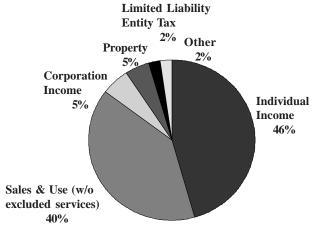
Alphabetical list of contributors:

Bill Breeze	Tom Crawford
Marian Davis	Richard Dobson
Debbie Dunn	Nancy Franklin
David Gabbard	Mike Grammer
Jim Greenwell	Ricky Haven
Alta Mae Core	Jim Livers
John May	Gary Morris
Jim Oliver	Ed Penn
Don Richardson	Ainsley Snyder

Matt Warfield

Figure 1. General Fund Overview

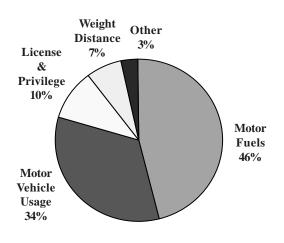


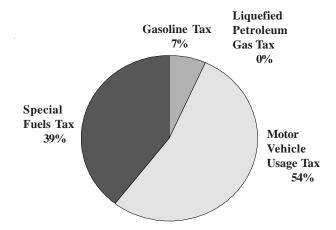


Actual FY2007 Tax Receipts

Estimated FY2008 Tax Expenditures

Figure 2. Road Fund Overview





Actual FY2007 Tax Receipts

Estimated FY2008 Tax Expenditures

Tax Expenditure Summit - An Overview

Kentucky's Tax Expenditure Summit

The Kentucky General Assembly, as it has for the past dozen years, directed in the biennial budget bill (HB 380, 2006 Regular Session) that the Office of State Budget Director (OSBD) prepare a Tax Expenditure Analysis. Although the reports themselves have evolved over the years, since the inception of these there has never been a systematic review of the report or of the concepts and particular items included in the report.

The concept of tax expenditures has been controversial not only due to various views of government and taxation in general, but also in deciding which items to include and which to leave out. Critics of tax expenditure analysis argue that the term is loaded with implications regarding the government's powers of taxation, and that activities or items not taxed should not be treated as "expenditures". Even supporters of the concept have difficulty agreeing on what constitutes the legitimate tax base.

The OSBD does not claim to be an authority on this despite having prepared these reports for over 10 years. In practice, OSBD has largely followed the lead of the analyst primarily responsible for the report, and as personnel has changed, the views taken toward tax expenditures have varied over the years. As a result, before preparing the current issue of the Tax Expenditure Analysis, it was decided that a review was needed to assure that the principles guiding the preparation of the report would be based upon a wide range of views from within state government as well as input from taxpayers, the business community, and other interested groups.

To conduct the review, OSBD hosted the first conference on tax expenditures prior to undertaking an update of its analysis. The process of the review included these steps:

- 1. Hold conference with recognized authorities making presentations to help define the concept and share experiences.
- 2. Assemble knowledgeable participants to review existing Tax Expenditure publications and state laws to determine which items should be included in report.
- 3. Make decision based on consistent logic and rationale.

The review process was invaluable in helping OSBD update and revise this edition of the Tax Expenditure Analysis. As a result, significant changes were made to the content of the report, leading some items that had heretofore been considered tax expenditures to no longer bear that designation. More surprising, the process identified many tax expenditures that had not been documented in earlier analyses. OSBD is grateful to the individuals acknowledged at the end of this chapter, but of course bears full responsibility for the decision to include or exclude particular provisions of Kentucky's tax code in this edition of the Analysis.

The Tax Expenditure Summit

On September 7, 2006, the Office of State Budget Director held the first-ever Tax Expenditure Summit. The day-long conference included speakers from two separate areas of federal government agencies, a University of Kentucky professor who is an acknowledged authority on the subject of tax expenditure, and a diverse mixture of users of the past publications. Conference participants:

- Heard how the concept of tax expenditures evolved over time;
- Learned what other states do in reporting tax expenditures;
- Took a detailed look at Kentucky's last publication;
- Decided whether a tax expenditure budget was appropriate for Kentucky;
 and
- Joined panelists in offering a critique of Kentucky's last publication.

Bradford L. Cowgill, State Budget Director at that time, welcomed the participants and thanked each participant for joining the OSBD in an effort to refine and improve the next edition — *Tax Expenditure Analysis: Fiscal Years* 2008 – 2010. Mr. Cowgill explained that the goal of the Summit was to get ideas and feedback from people who use the report so that an improved product could be delivered. A summary of presentations following the introduction is presented below.

The Tax Expenditure Concept

David Joulfaian,

Economist, U.S. Treasury Department

Mr. Joulfaian explained that the U.S. Treasury Department prepared the first list of Federal tax expenditures in 1967. The Congressional Budget Act of 1974 directed the executive branch to prepare a Tax Expenditure Budget annually. More re-

cently, the Government Performance Results Act of 1993 required the annual evaluation of tax expenditures. For federal purposes, the term "tax expenditures" means those revenue losses attributable to provisions of the Federal tax laws which allow a special exclusion, exemption, or deduction from gross income or which provide a special credit, a preferential rate of tax, or a deferral of tax liability. The federal tax expenditure budget estimates do not account for behavioral effects, interaction effects among different provisions, and interaction among taxes.

When deciding how to identify tax expenditures, the first step is to determine a baseline or benchmark. Conceptually, tax expenditures could be viewed from a comprehensive approach or a modified approach. A comprehensive view might include the Haig-Simons principle which includes any net increase in an individual's power to consume. This approach would expand Kentucky's definition of the term tax expenditure by including all payments, including transfer payments. The modified approach would exclude the transfer payments and focus on the structural element of the tax system. For federal income tax purposes, these elements include the tax rate schedule, personal exemptions, martial status, accounting methods, and organizational form. Finally, despite the numerous changes throughout the years, the tax expenditure budget has remained a vital document for evaluation purposes. The spotlight will remain on the annual federal document because of the sharp expansion in tax expenditures in recent years.

The Need for Reexamination

Marylynn Sergent Assistant Director, U.S. Government Accountability Office (GAO)

Ms. Sergent explained that from her perspective in GAO, a tax expenditure is a preferential provision in the tax code. This preferential treatment may substitute for a government spending program in that the government "spends" some of its revenue on subsidies by forgoing the taxation of some items. Over time, tax expenditures may not be efficient, effective, or equitable. Therefore, reexamination is needed. Information about the attributes can help policy makers as they adapt current policies in light of overarching trends and the fiscal outlook. Periodic reviews help to establish whether tax expenditures are relevant to the current needs. A cost-benefit analysis may be required to determine if a tax expenditure has achieved its objective. Additionally, coordinated reviews of tax expenditures with related spending programs could assess the relationships and interaction within the mission areas and identify which strategies are effective. With full information,

policy makers can evaluate the results to reduce program overlap and fragmentation as well as to target scarce resources to the most effective or least costly methods for delivering government support.

The magnitude of federal tax expenditures is huge. Federal income tax expenditures reported by Treasury have doubled in number since 1974. The sum of federal tax expenditure revenue loss has tripled in real terms since that time. Federal tax expenditures exceeded discretionary spending for half of the last decade. Federal tax expenditures span most federal missions but their size varies by budget function. Growth in the total tax expenditures is attributable to federal tax expenditures for individual taxpayers with health care being the top federal tax expenditure in fiscal year 2005, amounting to approximately \$118.4 billion. For the federal government, the nation's current and projected fiscal imbalance serves to reinforce the importance of engaging in an annual review and reassessment. Although revenue loss estimates are substantial, tax expenditure costs are not integrated in the annual federal budget presentation. Presenting tax expenditures alongside outlays would be a useful starting point in highlighting the relative magnitude of total expenditures across mission areas. Therefore, the GAO recommends greater accountability for federal tax expenditures and has published additional resources containing more information on this subject. These publications were included in the conference packet of handouts.

- ◆ Government Performance and Accountability: Tax Expenditures Represent a Substantial Federal Commitment and Need to be Reexamined (GAO-05-690, September 23, 2005)
- ◆ Understanding the Tax Reform Debate: Background, Criteria, & Questions (GAO-05-1099SP, September 2005)
- ◆ Budget Process: Better Transparency, Controls, Triggers, and Default Mechanisms Would Help to Address Our Large and Growing Long-term Fiscal Challenge (GAO-06-761T, May 25, 2006)

Prospects for Improvement

Dr. David Wildasin Professor, Martin School of Public Policy and Administration, University of Kentucky

Dr. Wildasin asked whether tax expenditure reporting can be improved. He explained that if we are going to try, there were two issues which must be addressed immediately. The first is a conceptual question: How can we define a norm and then how can we apply it? The second is a practical policy question: Are tax expenditure accounts useful and can they be made more useful? If policymakers want to close their eyes to tax expenditures, who can stop them? The practical impact of a tax expenditure report depends on conceptual clarity. However, the tax expenditure approach is conceptually unclear because it's hard to arrive at a satisfactory definition of what tax expenditures truly are.

To be useful, tax expenditure concepts need to be as clear as possible. Tax expenditures occur when the tax law deviates from the norm in order to promote some government policy. The subject is inevitably controversial because of the lack of consensus about what the tax system ought to be. Who defines the norm? If legislators were to define the norm, tax expenditures would be zero since they write the law and thereby the norm. If economists were to define the norm, should it be the norm presented by noted economists like George Schanz, R. M. Haig, Henry C. Simons, Irving Fisher, or John Maynard Keynes? The answer to this question matters greatly, since tax expenditures under one norm may not be tax expenditures under another norm. A more tentative approach might be to follow existing practice by trying to do it better and attempting to expose those "hidden" expenditures for recurring scrutiny. A tax expenditure budget could potentially be used for budgetary scrutiny; control the size of government; determine the total amount of expenditure for functional categories of the budget; and provide a mechanism for tax-specific reviews. Despite basic conceptual issues, tax expenditure reports are potentially highly useful since some issues warrant special attention at the state and local levels. The following chapters from the book entitled "Tax Expenditures and Government Policy" were provided in the conference packet of handouts:

• "Pathways to Tax Expenditures: A Survey of Conceptual Issues and Controversies," Neil Bruce.

• "Tax Expenditures: The Personal Standard," David E. Wildasin.

Dr. Wildasin's final challenge to the group was to think about how to make the tax expenditure report more relevant for policy making.

What Other States (and Countries) Do (or don't do?)!"

Jennifer Hays

Analyst, Governor's Office for Economic Analysis

From internet research of state websites, Ms. Hays located and reviewed twenty-one reports from the states. Most of these reports were prepared by Revenue agencies; however, four states' reports were completed by either the budget, treasury or finance agency within the state (Kentucky, Oregon, Vermont, and Wisconsin). Of the twenty-one reports, nine introduce their reports as being prepared for either: (1) the governor; (2) the legislature; (3) the citizens; or (4) some combination of these three groups. Fourteen states identify a resolution or legislative enactment which required the production of the report. The reports contain many different purposes for their publication. In addition to the report produced by the United States federal government, the governments of Canada and the Commonwealth of Australia produce a report. Further, the International Monetary Fund produces an annual report for eight additional countries containing a section on tax expenditures for each (Austria, France, Ireland, Spain, Belgium, Germany, Netherlands, and United Kingdom).

Many of the reports have common characteristics. They are generally organized by tax type, contain a short description of the expenditure, usually report two or three years of estimated future expense, cite the statutory reference for each expenditure, and contain charts and graphs. Some unusual features found include distributions of the expenditure among the population, expanded text such as number of returns impacted, a comparison of the actual amount of expenditure in the past and the estimate for future, and summary tables which rank expenditures by cost or explain the purpose or use of the expenditure.

The chart which follows summarizes data presented in these reports.

					Link to
	Prepared for:	Prepared by:	Statutory Reference:	Purpose:	Budget:
	The Governor and	Dept of Revenue, Office of Economic		To provide a better understanding of the costs associated with the existing set of tax exemptions, exclusions,	
Arizona	the Legislature	Research & Analysis	ARS Sec 42-1005	deductions and credits.	No
California		California Franchise Tax Board, Economics & Statistical Research Bureau Connecticut General			No
		Assembly Office of	Connecticut General		
Connecticut		Fiscal Analysis	Statutes Section 12-7b		No
Hawaii		Department of Taxation		To summarize the tax credits	
lowa		Iowa Department of Revenue & Finance		Improve government accountability	No
Kansas	The Governor, the Kansas Legislature and the citizens of the state of Kansas			To allow for the making of informative analysis and decisions.	No
	The Governor, the Legislature and the citizens of the	Office of State Budget			
Kentucky	Commonwealth	Director	Session)		No
Main			E M D C A 4004	To identify, estimate and forecast the fiscal impact of those provisions of the State tax structure which grant benefits analogous to those provided by	Appendix
Maine		Executive Office for	5 M.R.S.A 1664	direct State spending programs	to Budget
Massachusetts		Administration and Finance Department of Treasury, Office of			No
Michigan		Revenue and Tax Analysis	Public Act 72 of 1979		Appendix to Budget
		,			J
Minnesota	Members of the Legislature	Departrment of Revenue	Section 270.067	To evaluate Minnesota's current state and local tax system and to make future tax policy decisions.	No
Montana		Department of Revenue	House Bill 387 (1987)	To provide information useful to the Governor and the Legislature for developing tax policy	No
Nebraska	Governor and to all members of the Legislature	Department of Revenue	Sections 77-379 through 77-385, R.R.S. 2003	To better determine those sectors of the economy which are receiving indirect subsidies as a result of tax expenditures	No
New York		Department of Taxation and Finance		To describe tax expenditures and provide revenue estimates for them	No
North O		Department of Revenue, Tax	Sections 105-256 of the General Statutes of	To allow legislative review of the impact to the State's economy	N-
North Carolina		Research Division	North Carolina	and government revenues	No

					Link to
	Prepared for:	Prepared by:	Statutory Reference:	Purpose:	Budget:
	Policy makers, students, business leaders, and anyone else interested in learning about North Dakota's tax laws, state comparisons,				
	and how North Dakota ranks when compared	North Dakota Tax		An Overview and Comparative	
North Dakota	to other states	Department		Guide to North Dakota Taxes	No
Ohio	The 126th General Assembly	Department of Taxation	Ohio Revised Code Section 107.03 and 5703.48	To lend a better understanding of the current tax system and act as a resource for those making decisions about Ohio's tax policy	Appendix to Budget
Oregon	Citizens of Oregon	Department of Administrative Services and Department of Revenue	1995 Budget Accountability Act	A tool to understand how government supports the achievement of education, social, economic and environmental policies through the use of Oregon's tax structure	No
Vermont		Vermont Tax Department and Joint Fiscal Office			No
		State Tax Department,	West Virginia Code	To analyze tax expenditures for most major state taxes. The Tax Commissioner has promulgated rules setting forth a procedure and timetable for the reports in 3-	
West Virginia Wisconsin	Legislature Members of the 2005- 2006 Legislature	Research Division Department of Administration and Department of Revenue	Sections 11-10-5s Section 16.425 of the Wisconsin Statutes	year cycles. Facilitates a comprehensive review of tax exemption devices and their corresponding fiscal effects.	No No
			Congressional Budget Act of 1974 (Public Law		Appendix
United States			93-344)	To allow tax expenditures to receive a similar degree of scrutiny as direct expenditures, allow for a more comprehensive assessment of government activity, and contribute to the design of the tax system, by promoting and assisting public	to Budget
Australia		Australia Treasury	Charter of Budget Honesty Act of 1998	debate on all elements of the tax system.	No
Canada	Her Majesty the Queen	Canada Department of Finance	,	-	No

A Look Inside Kentucky's Tax Expenditure Analysis

Robert Cox

Deputy Executive Director, Governor's Office for Economic Analysis

House Bill 380, as enacted by the 2006 Regular Session of the Kentucky's General Assembly, mandates the publication and defines the term "tax expenditure":

By October 15, 2007, the Office of State Budget Director shall provide to each branch of government detailed estimates for the General Fund and Road Fund for the current and next two fiscal years of the revenue loss effected by tax expenditures.

Tax expenditure means an exemption, exclusion, or deduction from the base of a tax, a credit against the tax, a deferral of a tax, or a preferential tax rate.

Kentucky's report has been prepared every two years dating back to 1989. Since that time, the report has continued to evolve. The 2005 edition contains a "What's New" tab that explains recent law changes, a "Summary Tables" tab that contains the tax expenditures listed by program area and by tax type, and tax-specific tabs which contain detailed descriptions of each expenditure, including background information on the tax, a description of the tax base, the effective date of each expenditure, and an estimated cost. Mr. Cox then encouraged the participants to think about the following questions.

- For philosophical consistency, how do you decide what is a tax expenditure? Should you
 - o Look at the original statute?
 - o Try to determine the intent of the legislature?
 - o Examine economic principles of taxation?
 - o Look at how other governments treat it?
- When do the tax and the tax expenditure trade places, i.e., intangible property tax and the tax on bank deposits?
- If you couldn't tax it even if you wanted to, is it a tax expenditure, i.e., sales to the US Government or judicial decisions?
- Are earmarked funds tax expenditures?
- How can we overcome data issues? Some potentially large tax expenditures have not been directly measurable or the quality of the data has been a problem, i.e., net operating loss deductions or agricultural property.

Panel Discussion on Tax Expenditures

John Chilton, Kentucky Society of CPAs

Debra Gabbard, KY Transportation Cabinet

Larry Lynch, Kentucky Consensus Forecasting Group

Tony Sholar, Kentucky Farm Bureau

Mark Treesh, CPA, former Kentucky State Representative and tax administrator

Comments included the following:

- ◆ The Tax Expenditure Report should be used as a shadow budget. It should be included in the Governor's Budget document and address.
- ◆ Tax expenditures are a lot like firemen you don't think about them until you need them.
- ◆ The publication is used by the legislature, but only looked at on the margin to determine the incremental value of a policy change.
- ◆ The publication could be improved by adding the rationale of the expenditure.
- ◆ The publication could be improved by adding some identifier as to why we have the expenditure, i.e., related to charities, retirement, interstate competition, or because the federal government has the same expenditure, it is popular with the public, and we need it for business.
- Business tax expenditures are generally available to certain industries coal, movies, banking.
- Other areas of interest could include the geographic location of the tax expenditure and a cost/benefit analysis for the expenditure.
- Does the expenditure merely represent the outsourcing of administrative costs?

Following the afternoon break and networking session, four discussion groups moderated by staff of OSBD were established by tax types. Manoj Shanker led a discussion on Individual Income Tax; Jennifer Hays headed the Business Tax discussion; Gene Zaparanick-Brown guided a discussion on Property Taxes, and Bob Cox conducted the Sales and Excise Tax discussion.

Each group briefly discussed the earlier presentations applicable to its particular tax. However, the primary purpose of this initial meeting of the discussion groups was to ascertain interest in furthering discussions through the interim period. All groups agreed that additional discussion would be insightful. Documentation of the decisions made by the discussion groups follows.

Tax Expenditure Summit - Discussion Groups

Results from Discussion Groups

Pollowing the Kentucky Tax Expenditure Summit, OSBD staff met several times in the next few weeks and distilled information gathered at the Summit in order to develop criteria or principles that would govern the inclusion and classification of tax expenditures. The consensus among staff is that the legal definition of a tax expenditure as listed in HB 380 is useful but not by itself adequate for determining whether a particular feature of Kentucky's tax code creates a tax expenditure. For further guidance to be used in this report and future reports, staff listed eight principles gleaned from material presented at the Summit and in subsequent discussions to identify tax expenditures. These principles are applied to clarify the statutory definition used in HB 380. The eight guiding principles are:

- 1. A tax expenditure does not include an exemption from tax when the entity must pay under an alternative method of taxation. For instance, exclusion of financial institutions from the corporation income tax is not a tax expenditure since that type of entity is covered by the bank franchise tax.
- 2. A tax expenditure does not include an exemption for entities, items, or transactions that are commonly and traditionally exempted from payment of taxes.
- 3. A tax expenditure does not include a credit or exclusion which prevents the taxation of the same base more than once. As an example, a "sale for resale" exemption in the sales tax is not considered a tax expenditure since in the absence of such an exemption an article could be subjected to the tax multiple times as it moves through the production cycle.
- 4. A tax expenditure is not created when Kentucky has no discretionary ability to tax. This rule generally applies to exemptions listed in the US or Kentucky Constitutions. As an exception, some specific features of property tax are found within the Kentucky Constitution. Applying this principle means, for instance, that reduced valuation of agricultural property for property tax purposes is not a tax expenditure since this is a provision of the Kentucky Constitution.

- 5. A tax expenditure does not include items defined outside the normal taxable base. As an example, the exclusion of most services from the sales tax is not considered a tax expenditure since the tax is broadly imposed on the sale of "tangible personal property", a term generally understood to exclude services.
- 6. A tax expenditure will be listed even if the value of the expenditure is zero. Provisions in the law creating a tax expenditure may not be utilized in a year or for several years, but should be recognized nevertheless since the possibility of utilization exists.
- 7. When the distribution of data among tax types is not readily available, the tax expenditure will be listed within one section of the publication with notes in other applicable sections. The development of tax increment financing and other economic development incentives may extend to several taxes.
- 8. A tax expenditure does not include progressive rate structures which apply equally to all taxpayers. This principle holds even if a rate of "zero" is set below a certain threshold, as for the limited liability entity tax.

Using these eight principles for guidance, OSBD organized discussion groups for a one-day meeting on November 30, 2006. These groups included representatives from within OSBD, the Department of Revenue, the Legislative Research Commission and others. (A listing of participants can be found in the acknowledgments on page 30.) The groups focused on four major groupings of taxes: (1) Individual Income Tax; (2) Business Taxes; (3) Property Tax; and (4) Sales and Excise Taxes.

The purpose of each discussion group was to catalogue the tax expenditures related to the specific tax type for the upcoming publication (Tax Expenditures Analysis: Fiscal Years 2008 - 2010). The members of each group were asked to prepare for the discussion by reviewing the tax statutes and then bring to the discussion a list of tax expenditure additions or deletions needed. The starting point for the discussion would be the most recent edition of the Tax Expenditure Analysis. The decisions to be made were to add or delete tax expenditure items based on the guiding principles. Each group initially adopted guiding principles before beginning the evaluation and listing process.

The Property Tax discussion group acknowledged that their tax circumstance may be an exception to Principle Number 4 since most of Kentucky's property tax exclusions are constitutionally based, instead of being statutory exemptions.

The two discussion groups related to income tax (individual and business taxes) voiced the need to regroup expenditures so that the reader could more easily find a single expenditure. For past publications, new expenditures were generally added at the end of a section. This process meant that, several years later, the casual reader saw neither rhyme nor reason to the list of tax expenditures. The following charts outline the decisions made by the discussion groups.

Individual Income Tax Discussion Group

Individual Income Tax		
"Agent Orange" settlement income	KRS 141.010 (10) (h)	Include in Report
Exclusion of income for soldiers killed in		
line of duty	KRS 141.010 (10) (t)	Include in Report
Depreciation	KRS 141.0101	Do not include in Report
Health insurance credit	KRS 141.062	Include in Report
Tax credit for qualified farming operations	KRS 141.410	Include in Report
Artistic charitable contributions deduction for		
individuals	KRS 141.0201	Include in Report
Deduction of leasehold interest of property		
contributed as living quarters for homeless		
persons	KRS 141.0202	Include in Report
Designation of funds to political party	KRS 141.072	Include in Report
Credit for Kentucky Reinvestment Act	KRS 141.415	Include in Report
Credits allowed individuals for tax paid to		
other states	KRS 141.070	Do not include in Report
Extension of time to pay when deployed	KRS 141.175	Include in Report
Construction of research facilities	KRS 141.395	Include in Report
Employer GED incentive credit	KRS 151B.127	Include in Report
Voluntary environmental remediation	KRS 141.418	Include in Report
Biodiesel	KRS 141.423	Include in Report
Clean coal	KRS 141.428	Include in Report
Various unlisted federal adjustments	Various IRC Sections	Include in Report
Member, Shareholder, or Partner credit	KRS 141.420(3)(a)	Delete from Report

The Individual Income Tax discussion group recommended deleting the last item on the list since it no longer applies following enactment of HB 1 in the 2006 Extraordinary Session.

The group also discussed two items for possible inclusion in the analysis: depreciation and the credit for tax paid to another state. Neither has been included in past Tax Expenditure Analyses, but an argument was made that each might warrant inclusion. The group decided that the deduction for depreciation or depreciation different from the federal deduction should be reported only when Kentucky allows a deduction higher than the federal deduction. Any other difference is merely

a difference in timing. The credit for tax paid to another state was not included since Principle #3 would argue against recognizing as a tax expenditure a feature that merely prevents "double taxation.

Business Taxes Discussion Group

Corporation Income Tax		
Tobacco settlement	KRS 141.010 (12)	Include in Report
Homeowners' association	KRS 141.010 (14)	Include in Report
Health insurance credit	KRS 141.062	Include in Report
Deduction of leasehold interest of property		
contributed as living quarters for homeless	KRS 141.0202	Include in Report
Credit for qualified farming operation	KRS 141.410	Include in Report
Credit for Kentucky Reinvestment Act	KRS 141.415	Include in Report
Employer GED incentive credit	KRS 151B.127	Include in Report
Exclusion of publicly traded partnerships	KRS141.010 (24)	Delete from Report
Double weighted sales factor	KRS 141.120(8)	Delete from Report
Tax increment financing	KRS Chapter 65	Include in Report
Construction of research facilities	KRS 141.395	Include in Report
Limited Liability Entity Tax		
Limited Liability Entity Tax Public service corporations	KRS 141.0401 (6) (i)	Do not include in Report
	KRS 141.0401 (6) (i) KRS 141.0401 (6) (j)	•
Public service corporations Open-end registered investment companies	(, (,	Include in Report
Public service corporations	KRS 141.0401 (6) (j)	•
Public service corporations Open-end registered investment companies Certified fluidized bed energy production facility	KRS 141.0401 (6) (j) KRS 141.0401 (6) (k)	Include in Report Include in Report
Public service corporations Open-end registered investment companies Certified fluidized bed energy production facility Alcohol production facility	KRS 141.0401 (6) (j) KRS 141.0401 (6) (k) KRS 141.0401 (6) (l)	Include in Report Include in Report Include in Report
Public service corporations Open-end registered investment companies Certified fluidized bed energy production facility Alcohol production facility Political organizations	KRS 141.0401 (6) (j) KRS 141.0401 (6) (k) KRS 141.0401 (6) (l) KRS 141.0401 (6) (q)	Include in Report Include in Report Include in Report Do not include in Report
Public service corporations Open-end registered investment companies Certified fluidized bed energy production facility Alcohol production facility Political organizations	KRS 141.0401 (6) (j) KRS 141.0401 (6) (k) KRS 141.0401 (6) (l) KRS 141.0401 (6) (q) KRS 141.0401 (2) (b)	Include in Report Include in Report Include in Report Do not include in Report
Public service corporations Open-end registered investment companies Certified fluidized bed energy production facility Alcohol production facility Political organizations Small business exemption	KRS 141.0401 (6) (j) KRS 141.0401 (6) (k) KRS 141.0401 (6) (l) KRS 141.0401 (6) (q) KRS 141.0401 (2) (b) KRS 141.0401 (6) (m),	Include in Report Include in Report Include in Report Do not include in Report Do not include in Report
Public service corporations Open-end registered investment companies Certified fluidized bed energy production facility Alcohol production facility Political organizations Small business exemption REIT,RIC,REMIC	KRS 141.0401 (6) (j) KRS 141.0401 (6) (k) KRS 141.0401 (6) (l) KRS 141.0401 (6) (q) KRS 141.0401 (2) (b) KRS 141.0401 (6) (m), (n), (o)	Include in Report Include in Report Include in Report Do not include in Report Do not include in Report Include in Report
Public service corporations Open-end registered investment companies Certified fluidized bed energy production facility Alcohol production facility Political organizations Small business exemption REIT,RIC,REMIC Personal service corporations	KRS 141.0401 (6) (j) KRS 141.0401 (6) (k) KRS 141.0401 (6) (l) KRS 141.0401 (6) (q) KRS 141.0401 (2) (b) KRS 141.0401 (6) (m), (n), (o) KRS 141.0401 (6) (p)	Include in Report Include in Report Include in Report Do not include in Report Do not include in Report Include in Report Include in Report

The Business Taxes discussion group used the following justifications for deleting some items:

Exclusion of publicly traded partnerships	No longer applies following the enactment of House Bill 1 (SS 2006)
Enterprise zones	Will be phasing out
Double weighted sales factor	Principle # 5. Is not a tax expenditure – Double weighting is no longer outside the norm of taxation

The exclusion of certain entities not covered by the corporation income tax, that had not been listed as creating a tax expenditure in earlier reports, were considered and decided not to be tax expenditures. Public service corporations, one such entity, is subjected to a public service property tax that is assessed differently from most property taxes, and the form of taxation under which these entities pay was considered more appropriate for regulated entities such as these. Under Principle #1 therefore their exclusion should not be considered a tax expenditure.

Political organizations recognized under Internal Revenue Code 501 are traditionally exempted from taxation, and their exclusion conforms with Principle #2.

The small business exemption allowed to the limited liability entity tax is considered not to be a tax expenditure since the tax is structured with a progressive rate, and the exemption is equivalent to a tax rate of "zero".

Property Tax Discussion Group

Property Taxes		
State real property tax yearly revenue ceiling	KRS 132.020(7)	Delete from Report
Bank deposits	KRS 132.030(1)	Delete from Report
Agricultural land assessment	KRS 132.450(a)	Include in Report
Tax increment financing	KRS Chapter 65	Include in Report
Real and personal property owned by exempt		
entities	KY Constitution Sec. 170	Do not include in report
Household goods used in the home	KY Constitution Sec. 170	Do not include in report
reassessment	KRS 132.452	Do not include in report
25 domestic fowl	KRS 132.190(1)	Include in report
Personal property in vending stands operated by		
the blind	KRS 132.193	Include in Report
Fraternal benefit societies	KY Constitution Sec. 170	Do not include in Report
Local government hold harmless - commercial		
watercraft	KRS 136.181	Do not include in report

The Property Tax discussion group used the following justifications for deleting items:

Yearly revenue ceiling	Does not fit within the definition of a tax expenditure – rate setting mechanism.
Bank deposits	Principle #2. The intangible tax has been abolished

Sales and Excise Taxes Discussion Group Sales and Use Tax

Sales and Excise Taxes		
Vendor compensation	KRS 139.750	Include in Report
Lodging of 30 days or more	KRS 139.200 (2)(a)	Include in Report
Rate increase for school taxes added to		
residential telephone bills	KRS 139.470 (9)	Include in Report
Federal taxes imposed on sales of TPP	KRS 139.470 (20)	Include in Report
Raw materials and industrial supplies		Delete from Report
Lease or rental of films by commercial theaters	KRS 139.484	Delete from Report
Non-returnable and returnable containers	KRS 139.470 (2)	Delete from Report
Catalog and newspaper inserts shipped outside		
of KY	KRS 139.470 (13)	Delete from Report
Internet Tax Nondiscrimination Act		Delete from Report
Bad debts	KRS 139.350	Do not include in Report
Water fee paid to KY River Authority	KRS 139.470 (12)	Include in Report
Tobacco buydown	KRS 139.470 (17)	Do not include in Report
Food donated by retail food establishment to a		
charity	KRS 139.470 (33)	Do not include in Report
Switch access	KRS 139.195 (7)	Include in Report
Pay phones	KRS 139.195 (8)	Include in Report
Use tax credit for sales tax pd to another state	KRS 139.510	Do not include in Report
Coal-based zero emission power plant	KRS 139.537	Include in Report
County clerk fee for collection of use tax on TPP		
purchased out of state	KRS 139.778 (4)	Include in Report
Tax increment financing	KRS Chapter 65	Include in Report

The sales tax discussion group used the following justification for deleting items:

Raw materials and industrial supplies Principle #3. The exemption results from the prin-

ciple of a sale for resale and is not a tax expendi-

ture

Lease or rental of films Principle #3. The exemption results from the prin-

ciple of a sale for resale and is not a tax expendi-

ture

Non-returnable and returnable containers Principle #3

Catalog and newspaper inserts

Principle #4. No discretion to tax

Internet Tax Nondiscrimination Act

Principle #4. No discretion to tax

Certain items exempted from taxation were considered and found not to constitute tax expenditures under any sales or excise tax. The bad debt exemption from the sales tax results from the principle as returned merchandise and is not normally taxed, so under Principle #2 would not be included as a tax expenditure. The tobacco buydown results from the principle as a discount and is not a tax expenditure. Usually this takes the form of a rebate from the manufacturer of tobacco products and the retailer for products purchased by the retailer. A recent law declaring food donated to a charity by a retail establishment to be tax exempt is not

a tax expenditure. The statutory change did not create an exemption. It already existed within the definition of food. Switch access fees paid by telecommunications companies who lease the lines of other providers are not considered a tax expenditure under the principle of a sale for resale. Use tax credit for tax paid to another state prevents the item from being taxed twice and according to Principle #3 is not a tax expenditure.

Sales and Excise Taxes Discussion Group Excise Taxes

Alcoholic Beverage Taxes Comment

US Government Exemption Delete from Report

Cigarette Taxes Comment

Compensation allowed Wholesaler - Delete from Report

Cigarette Surtax

US Government Exemption Delete from Report

Gasoline & Special Fuels Taxes Comment

US Government Exemption Delete from Report

Motor Vehicle Usage Tax Comment

US Government Exemption Delete from Report

US Government Exemption No discretion to tax

Compensation – Cigarette Surtax The provision has expired

Enterprise Zone Exemption Modification is needed since the zones will

soon be expiring

Readers of this report will note the changes in the appropriate sections. OSBD is grateful for the assistance provided by all the participants in the review of tax expenditures. However, OSBD is responsible for the content of the report, and any questions concerning individual tax expenditure items, the justification for inclusion or exclusion, or the estimated cost of the tax expenditure should be directed to this office.

The Office of State Budget Director wishes to acknowledge and thank the following individuals who participated in the discussion groups. Their insight and information were helpful in determining whether a particular feature constituted a tax expenditure.

Tim Bennett
Jimmie Greenwell
Jim Livers
Jim Oliver
John Scott
Ainsley Snyder
Elyse Weigel

Michael Grammer Ricky Haven Perry Nutt Charlotte Quarles Tony Sholar Pam Thomas

Summary Tables of Tax Expenditures

This chapter of the Tax Expenditure Analysis contains a condensed presentation of the Tax Expenditure items in table format. The first table is a recap of the tax expenditures by major tax type. It lists each statutory exemption, deduction, credit rate adjustment, or other tax reduction by major tax type.

The second table is a recap of the expenditures categorized by the primary purpose or use of the expenditure even though many of the expenditures could be placed in multiple categories.

It is important to point out that each tax expenditure stands on its own, and that receipts from multiple expenditures repealed at the same time would not necessarily equal the sum of the amounts listed in this report. Many of the expenditures overlap, and accordingly the totals listed under each category of tax type or program/recipient benefited are not reflective of the total tax benefit afforded that tax type or group. For example, the sales tax refund for energy efficient projects, recently enacted by the General Assembly, could apply to machinery purchased for new and expanded industry, which is already exempt from sales tax. To add the estimated amounts of those two categories together would overstate the expected value if the exemptions were repealed simultaneously. The table makes no attempt to adjust for this.

Because of the interaction of tax expenditures, it is difficult to project future values for many of the expenditures listed in this report. Accordingly, these estimates may be an inadequate basis for future projections.

Tax Expenditures by Tax Type (\$ millions)

	FY08	FY09	FY10
Total Alcoholic Beverage Taxes Expenditures	0.865	0.865	0.865
Allowance for Collecting and Reporting	0.825	0.825	0.825
Reduced Rate for "Low Volume" Spirits	0.040	0.040	0.040
Total Book Franchica Tay Evnandituras	0.000	0.000	0.000
Total Bank Franchise Tax Expenditures Kentucky Historic Preservation Credit	0.000	0.000	
Kentucky Investment Fund Credit	0.000	0.000	0.000 0.000
recreasely investment i and creat	0.000	0.000	0.000
Total Coal Severance and Processing Tax Expenditures	24.300	24.700	24.800
Coal Used to Burn Solid Waste	0.000	0.000	0.000
Thin Seam Tax Credit	0.600	0.600	0.600
Transportation Expense	23.700	24.100	24.200
Coal Purchased for Alternative Energy or Gasification Facility	0.000	0.000	0.000
Total Corporation Income and License Taxes Expenditures	312.684	333.636	345.734
Coal Royalties	minimal	minimal	minimal
Credit Unions	4.900	5.200	5.500
Dividend Income	180.300	185.700	191.300
Homeowner's Associations	0.048	0.050	0.052
Real Estate Investment Trust	substantial	substantial	substantial
Tobacco Settlement	minimal	minimal	minimal
Charitable Contributions	10.700	11.000	11.300
Excess of Percentage over Cost Depletion	3.900	3.900	3.900
Leasehold Interest of Property Contributed as Living Quarters for Homeless	0.000	0.000	0.000
Net Operating Loss Deduction	43.700	44.300	43.500
Deductibility of Patronage Dividends Biodiesel and Renewable Diesel Tax Credit	15.400 1.500	14.500 5.000	14.200 10.000
Clean Coal Incentive Credit	0.000	0.000	0.000
Coal Conversion Credit	0.000	0.000	0.000
Coal Incentive Tax Credit	0.000	0.001	0.000
Construction of Research Facilities Credit	2.200	2.800	3.500
Employer GED Credit	0.000	0.000	0.000
Enterprise Zone Credit	0.050	0.000	0.000
Environmental Remediation Tax Credit	1.000	1.000	1.000
Environmental Stewardship Tax Credit	5.000	5.000	5.000
Kentucky Investment Fund Tax Credit	0.050	0.050	0.050
Kentucky Reinvestment Act Credit	minimal	minimal	minimal
KEOZ Economic Development Credit	0.000	0.000	0.000
KIDA Economic Development Credit	7.900	8.100	8.300
KIRA Economic Development Credit	7.000	7.200	7.400
KJDA Economic Development Credit	9.900	10.200 15.500	10.500
KREDA Economic Development Credit Qualified Farming Operation Credit	15.000 0.000	0.000	16.000 0.000
Recycling Credit	4.000	4.000	4.000
Skills Training Investment Tax Credit	0.120	0.120	0.120
Unemployment Tax Credit	0.015	0.015	0.015
Ethanol and Cellulosic Ethanol Tax Credit	0.000	10.000	10.000
Total Gasoline Tax Expenditures	11.558	12.481	12.933
Agricultural Exemption	0.050	0.053	0.055
Aircraft Refund	0.478	0.519	0.536
Bus, Taxicab, and Certain Senior Citizen's Programs Refund	0.473	0.513	0.530
Dealer's Monthly Reporting Allowance Watercraft Refund	10.100 0.457	10.900 0.496	11.300 0.512
vvaterci ait i Neiuriu	0.457	0.496	0.312
Total Individual Income Tax Expenditures	2,630.210	2,792.640	2,996.930
Armed Forces Personnel Benefits and Allowances	11.400	11.800	12.300
Assistance for Adopted Foster Children and Foster Care Payments	2.800	3.000	3.200
Cancellation of Indebtedness	0.470	0.370	0.270
Capital Gains - Eminent Domain	minimal	minimal	minimal
Disabled Coal Miners	1.000	1.100	1.100
Employee Stock Ownership Plan Provisions	1.200	1.300	1.300

	FY08	FY09	FY10
Employer Contributions for Medical Insurance and Medical Care	538.400	603.600	674.000
Employer-provided Benefits of Premiums on Group Term Life, Accident and			
Disability Insurance	8.700	8.900	9.100
Employer-provided Child Care Exclusions	3.400	3.600	3.700
Employer-provided Education Assistance	2.200	2.300	2.400
Employer-provided Meals and Lodging	3.200	3.300	3.500
Federal and Military Retirement Income Received	55.000	57.600	60.500
Financial Institutions Structured as S Corporations	minimal	minimal	minimal
Gain on the Sale of a Personal Residence	127.700	134.100	140.800
Exclusion of G.I. Bill Benefits	0.920	0.990	1.050
Income Earned Abroad by US Citizens	12.000 65.400	12.600	13.200
Interest on Life Insurance Savings	12.300	74.700 13.100	83.000 13.900
Miscellaneous Fringe Benefits	24.700	25.600	26.200
Passive Loss Rules Exception Pension Contributions and Earnings from Employer Plans	159.200	157.800	152.300
Precinct Workers	0.100	0.100	0.100
Public Assistance Benefits	1.600	1.700	1.700
Private Pensions and Individual Retirement Accounts	144.400	151.000	159.500
Railroad and Supplemental Railroad Retirement System Benefits	1.300	1.300	1.200
Scholarship and Fellowship Income	6.400	6.700	7.100
Social Security Benefits for Retired Workers, Disabled Workers, and Dependents	0.400	0.700	7.100
and Survivors	147.200	149.100	176.700
State Employee Pension Benefits and Contributions	54.200	60.200	71.400
Tobacco Settlement Income	6.000	6.000	6.000
Veteran's Pension, Death and Disability Compensation	13.400	13.800	14.400
Worker's Compensation Benefits	19.200	19.500	19.700
Casualty and Theft Losses	0.990	1.020	1.050
Charitable Contributions	176.700	190.700	204.300
Excess of Percentage over Cost Depletion	0.330	0.360	0.360
Health Savings Account Deduction	6.500	8.500	9.300
Home Mortgage Interest	293.800	316.200	340.100
Individual Retirement Account Contributions	21.800	23.400	26.700
Interest on Educational Loans	2.700	2.700	2.800
Job Expenses and Other Miscellaneous Deductions	32.400	34.500	37.000
Keogh Plan Contributions	32.800	35.000	38.100
Medical Expenses	16.200	19.100	22.500
Net Operating Loss Deduction	substantial	substantial	substantial
Parsonage Allowances	1.800	1.900	2.000
Property Tax on Owner-Occupied Homes	41.500	41.400	41.300
Standard Deduction	101.700	103.700	105.800
State and Local Taxes Other than Home Property Taxes	91.600	91.300	93.800
U.S. Production Activities	8.000	8.200	10.900
Basis of Capital Gains on Gifts	2.500	2.600	4.200
Capital Gains at Death	117.900	120.700	124.700
Income Averaging for Farmers	3.100	3.100	3.300
Installment Sales	3.000	3.100	3.100
Interest on U.S. Savings Bonds	4.400	4.500	4.500
Personal and Dependent Tax Credits	87.000	88.000	89.000
Child and Dependent Care Credit	7.600	7.700	7.800
Credit for Hiring Unemployed	minimal	minimal	minimal
Expanded Low Income Tax Credit	64.600	65.900	67.200
Historic Preservation Tax Credit	3.000	3.000	3.000
Job Development Credit	74.300	79.700	80.800
Postsecondary Education Tuition Credit	9.000	10.000	12.500
Recycling and/or Composting Equipment Credit	1.200	1.200	1.200
Total Inheritance and Estate Tax Expenditures	75.000	71.300	67.700
Class A Beneficiaries	60.900	57.900	55.000
Transfers to Educational, Religious, Charitable, or Certain Governmental	33.300	07.000	00.000
Organizations	12.900	12.300	11.700
Discount for Early Payment of Tax	1.200	1.100	1.000
Class B Beneficiaries	minimal	minimal	minimal
Class C Beneficiaries	minimal	minimal	minimal
olado o Bollollolarido	minima	minimal	minimal

	FY08	FY09	FY10
Life Insurance Proceeds	substantial	substantial	substantial
Assessment of Land at its Agricultural or Horticultural Value	minimal	minimal	minimal
Certificates of Deposit Exempt from the Contemplation of Death Rule	minimal	minimal	minimal
Annuities Under Qualified Retirement Plans	minimal	minimal	minimal
Individual Retirement Accounts	minimal	minimal	minimal
Recurring Tax Credits	minimal	minimal	minimal
Benefits Paid to a Beneficiary of Military Personnel Under Certain Retirement			
Plans	minimal	minimal	minimal
Benefits Paid by the Federal Government Due to Service in Time of War	minimal	minimal	minimal
Total Insurance Premiums Taxes Expenditures	16.526	18.174	19.825
Health Insurance For State Employees	15.060	16.665	18.270
Hospital, Medical, or Dental Service Companies Exempt from Premium Tax	1.466	1.509	1.555
Total Limited Liability Entity Tax Expenditures	132.389	136.484	140.649
Alcohol Production Facility	0.158	0.166	0.181
Certified Fluidized Bed Energy Production Facility	0.000	0.000	0.000
Cooperatives, Homeowners' Assoc., Political Organizations	1.120	1.200	1.250
Costs of Good Sold, Bulk Delivery Charges, and Indirect Labor	129.400	133.300	137.300
Open-End Registered Investment Companies	0.001	0.001	0.001
Personal Service Corporations	0.175	0.175	0.175
Publicly Traded Partnerships	1.112	1.179	1.250
Real Estate Investment Trust	0.255	0.295	0.324
Regulated Investment Company	0.150	0.150	0.150
Real Estate Mortgage Investment Conduit	0.018	0.018	0.018
Tatal Linear Coal Data Laure Coal Tau Farranditana	0.000	0.000	0.000
Total Liquefied Petroleum Gas Tax Expenditures	0.003	0.003	0.003
Approved Carburetion Systems	0.001 0.002	0.001 0.002	0.001 0.002
Dealer's Monthly Reporting Allowance	0.002	0.002	0.002
Total Motor Vehicle Usage Tax Expenditures	92.913	95.998	98.052
Adapted Equipment for Physically Handicapped Persons	0.063	0.065	0.067
Change in Business Structure	0.260	0.270	0.270
Charter Bus Exemption	0.052	0.054	0.056
Commercial Motor Vehicle Exemption	minimal	minimal	minimal
Educational & Charitable Organizations	1.300	1.300	1.300
Enterprise Zone Exemption	0.100	0.000	0.000
Enterprise Zone Exemption - U Drive-It Tax Immediate Family Member	0.900 16.900	0.000 17.600	0.000 18.000
Insurance Company Transfers	0.104	0.108	0.111
Large Truck Exclusion	27.000	28.300	28.900
Military Exemption	6.500	6.800	6.900
Partnership Interests	0.104	0.108	0.111
Repossessed Exemption	0.940	0.980	1.000
Trade-In Allowance on Used Vehicles	35.000	36.600	37.400
Transfers between a Limited Liability Company and its Members	0.630	0.650	0.670
Transfers between a Subsidiary and a Parent Corporation	0.160	0.163	0.167
Transfers by Will or Court Order	2.900	3.000	3.100
Total Natural Resources Severance and Processing Tax Expenditures	6.450	6.650	6.850
Ball Clay, Fluorspar, Lead, Zinc, Tar Sands, Barite, and Stone Used for	0.430	0.000	0.000
Privately Maintained but Publicly Dedicated Roads	0.250	0.250	0.250
Clay Used in Landfill Construction	0.000	0.000	0.000
Inactive Crude Oil & Natural Gas Wells	0.100	0.100	0.100
Limestone Sold in Interstate Commerce	3.100	3.200	3.300
Limestone Sold or Used for Agricultural Purposes	minimal	minimal	minimal
Limit on Tax from Clay	minimal	minimal	minimal
Transportation Expense	3.000	3.100	3.200
Total Bronarty Tay Expanditures	207 440	240 440	224 240
Total Property Tax Expenditures Real Property	307.118	318.418	331.318
Agricultural and Horticultural Land Assessment Protection	0.100	0.100	0.100
• • • • • • • • • • • • • • • • • • • •			

	FY08	FY09	FY10
Agricultural Value of Real Property	31.100	32.700	35.100
Alcohol Production Facilities	0.000	0.000	0.000
Environmental Remediation Property	0.002	0.002	0.002
Homestead Exemption	13.600	13.800	14.700
Intrastate Railroads and Railway Companies	0.022	0.022	0.022
Leasehold Interest in Buildings Financed with Industrial Revenue Bonds	2.900	2.100	2.200
Property of Local Governments in Neighboring States	0.020	0.020	0.020
Real Property Owned by Exempt Entities	38.500	40.700	42.900
Tangible Property Agricultural Products	0.310	0.310	0.310
Aircraft	1.400	1.400	1.400
Business Inventories	71.500	75.000	78.800
Carlines	4.300	4.300	4.300
Federally Documented Vessels	0.460	0.460	0.460
Foreign Trade Zone	33.000	33.000	33.000
Historic Vehicles	0.129	0.129	0.129
In-Transit Goods	16.500	17.400	17.400
Intrastate Railroads and Railway Companies	0.175	0.175	0.175
Interstate Trucks, Tractors and Buses	3.600	3.900	3.900
Leasehold Interests	3.900	3.900	3.900
Machinery Used in Farming and Livestock & Domestic Fowl	22.500	22.500	22.500
Manufacturing Machinery; Pollution Control Equipment; and Radio, Television &			
Telephonic Equipment	63.100	66.500	70.000
Motor Vehicles with a Salvage Title	minimal	minimal	minimal
Property of Local Government in Neighboring States	0.000	0.000	0.000
Personal Property Used in Vending Stands Operated by the Blind	minimal	minimal	minimal
Total Sales and Use Tax Expenditures (w/o excluded services)	2,288.722	2,362.097	2,432.876
Food Items	430.000	442.900	451.800
Non-profit Educational, Charitable and Religious Institutions	316.100	325.600	335.400
Labor or Services Used in Property Sold	226.700	233.500	240.500
Residential Utilities	254.600	259.600	260.200
Prescription Medicine, Prosthetic Devices and Physical Aids	322.300	332.000	341.900
Machinery for New and Expanded Industry and Certain Industrial Machinery	63.300	64.800	65.700
Coal Used in the Manufacture of Electricity	70.200	71.200	70.700
Energy and Energy Producing Fuels	25.000	26.300	27.500
Retailers' Compensation for Collecting and Remitting the Tax	21.200	30.400	31.800
Enterprise Zones	0.400	0.000	0.000 242.700
State, Cities, Counties and Special Districts	222.000 3.500	232.000 3.800	
Textbooks			
Decycling Machinery and Equipment			4.200
Recycling Machinery and Equipment	1.300	1.300	1.300
Pollution Control Facilities	1.300 23.600	1.300 23.900	1.300 23.900
Pollution Control Facilities Tombstones and Other Grave Markers	1.300 23.600 3.800	1.300 23.900 3.900	1.300 23.900 4.000
Pollution Control Facilities Tombstones and Other Grave Markers Lodgings of Thirty Days or More	1.300 23.600 3.800 substantial	1.300 23.900 3.900 substantial	1.300 23.900 4.000 substantial
Pollution Control Facilities Tombstones and Other Grave Markers Lodgings of Thirty Days or More Garage or Yard Sales	1.300 23.600 3.800 substantial 2.000	1.300 23.900 3.900 substantial 2.000	1.300 23.900 4.000 substantial 2.000
Pollution Control Facilities Tombstones and Other Grave Markers Lodgings of Thirty Days or More Garage or Yard Sales Semi-Trailers and Trailers	1.300 23.600 3.800 substantial 2.000 minimal	1.300 23.900 3.900 substantial 2.000 minimal	1.300 23.900 4.000 substantial 2.000 minimal
Pollution Control Facilities Tombstones and Other Grave Markers Lodgings of Thirty Days or More Garage or Yard Sales Semi-Trailers and Trailers Vessels and Maritime Supplies	1.300 23.600 3.800 substantial 2.000	1.300 23.900 3.900 substantial 2.000	1.300 23.900 4.000 substantial 2.000
Pollution Control Facilities Tombstones and Other Grave Markers Lodgings of Thirty Days or More Garage or Yard Sales Semi-Trailers and Trailers Vessels and Maritime Supplies Sales by Elementary and Secondary Nonprofit, School-Sponsored	1.300 23.600 3.800 substantial 2.000 minimal 3.400	1.300 23.900 3.900 substantial 2.000 minimal 3.400	1.300 23.900 4.000 substantial 2.000 minimal 3.400
Pollution Control Facilities Tombstones and Other Grave Markers Lodgings of Thirty Days or More Garage or Yard Sales Semi-Trailers and Trailers Vessels and Maritime Supplies Sales by Elementary and Secondary Nonprofit, School-Sponsored Clubs and Organizations	1.300 23.600 3.800 substantial 2.000 minimal 3.400 5.900	1.300 23.900 3.900 substantial 2.000 minimal 3.400 5.900	1.300 23.900 4.000 substantial 2.000 minimal 3.400 5.900
Pollution Control Facilities Tombstones and Other Grave Markers Lodgings of Thirty Days or More Garage or Yard Sales Semi-Trailers and Trailers Vessels and Maritime Supplies Sales by Elementary and Secondary Nonprofit, School-Sponsored Clubs and Organizations Interstate Cargo and Passenger Aircraft, Parts and Supplies	1.300 23.600 3.800 substantial 2.000 minimal 3.400	1.300 23.900 3.900 substantial 2.000 minimal 3.400	1.300 23.900 4.000 substantial 2.000 minimal 3.400
Pollution Control Facilities Tombstones and Other Grave Markers Lodgings of Thirty Days or More Garage or Yard Sales Semi-Trailers and Trailers Vessels and Maritime Supplies Sales by Elementary and Secondary Nonprofit, School-Sponsored Clubs and Organizations Interstate Cargo and Passenger Aircraft, Parts and Supplies Sales by Nonprofit Higher Educational School-Sponsored Clubs	1.300 23.600 3.800 substantial 2.000 minimal 3.400 5.900 9.600	1.300 23.900 3.900 substantial 2.000 minimal 3.400 5.900 9.600	1.300 23.900 4.000 substantial 2.000 minimal 3.400 5.900 9.600
Pollution Control Facilities Tombstones and Other Grave Markers Lodgings of Thirty Days or More Garage or Yard Sales Semi-Trailers and Trailers Vessels and Maritime Supplies Sales by Elementary and Secondary Nonprofit, School-Sponsored Clubs and Organizations Interstate Cargo and Passenger Aircraft, Parts and Supplies Sales by Nonprofit Higher Educational School-Sponsored Clubs and Organizations	1.300 23.600 3.800 substantial 2.000 minimal 3.400 5.900 9.600	1.300 23.900 3.900 substantial 2.000 minimal 3.400 5.900 9.600	1.300 23.900 4.000 substantial 2.000 minimal 3.400 5.900 9.600
Pollution Control Facilities Tombstones and Other Grave Markers Lodgings of Thirty Days or More Garage or Yard Sales Semi-Trailers and Trailers Vessels and Maritime Supplies Sales by Elementary and Secondary Nonprofit, School-Sponsored Clubs and Organizations Interstate Cargo and Passenger Aircraft, Parts and Supplies Sales by Nonprofit Higher Educational School-Sponsored Clubs	1.300 23.600 3.800 substantial 2.000 minimal 3.400 5.900 9.600	1.300 23.900 3.900 substantial 2.000 minimal 3.400 5.900 9.600	1.300 23.900 4.000 substantial 2.000 minimal 3.400 5.900 9.600
Pollution Control Facilities Tombstones and Other Grave Markers Lodgings of Thirty Days or More Garage or Yard Sales Semi-Trailers and Trailers Vessels and Maritime Supplies Sales by Elementary and Secondary Nonprofit, School-Sponsored Clubs and Organizations Interstate Cargo and Passenger Aircraft, Parts and Supplies Sales by Nonprofit Higher Educational School-Sponsored Clubs and Organizations Sales to Motion Picture Companies	1.300 23.600 3.800 substantial 2.000 minimal 3.400 5.900 9.600	1.300 23.900 3.900 substantial 2.000 minimal 3.400 5.900 9.600 1.300 minimal	1.300 23.900 4.000 substantial 2.000 minimal 3.400 5.900 9.600
Pollution Control Facilities Tombstones and Other Grave Markers Lodgings of Thirty Days or More Garage or Yard Sales Semi-Trailers and Trailers Vessels and Maritime Supplies Sales by Elementary and Secondary Nonprofit, School-Sponsored Clubs and Organizations Interstate Cargo and Passenger Aircraft, Parts and Supplies Sales by Nonprofit Higher Educational School-Sponsored Clubs and Organizations Sales to Motion Picture Companies Admissions to and Purchases by Historical Sites	1.300 23.600 3.800 substantial 2.000 minimal 3.400 5.900 9.600 1.300 minimal substantial	1.300 23.900 3.900 substantial 2.000 minimal 3.400 5.900 9.600 1.300 minimal substantial	1.300 23.900 4.000 substantial 2.000 minimal 3.400 5.900 9.600 1.300 minimal substantial
Pollution Control Facilities Tombstones and Other Grave Markers Lodgings of Thirty Days or More Garage or Yard Sales Semi-Trailers and Trailers Vessels and Maritime Supplies Sales by Elementary and Secondary Nonprofit, School-Sponsored Clubs and Organizations Interstate Cargo and Passenger Aircraft, Parts and Supplies Sales by Nonprofit Higher Educational School-Sponsored Clubs and Organizations Sales to Motion Picture Companies Admissions to and Purchases by Historical Sites Credit Unions	1.300 23.600 3.800 substantial 2.000 minimal 3.400 5.900 9.600 1.300 minimal substantial 1.300	1.300 23.900 3.900 substantial 2.000 minimal 3.400 5.900 9.600 1.300 minimal substantial 1.400	1.300 23.900 4.000 substantial 2.000 minimal 3.400 5.900 9.600 1.300 minimal substantial 1.400
Pollution Control Facilities Tombstones and Other Grave Markers Lodgings of Thirty Days or More Garage or Yard Sales Semi-Trailers and Trailers Vessels and Maritime Supplies Sales by Elementary and Secondary Nonprofit, School-Sponsored Clubs and Organizations Interstate Cargo and Passenger Aircraft, Parts and Supplies Sales by Nonprofit Higher Educational School-Sponsored Clubs and Organizations Sales to Motion Picture Companies Admissions to and Purchases by Historical Sites Credit Unions Coin-Operating Bulk Vending Machines Occasional Sales Locomotives and Rolling Stock	1.300 23.600 3.800 substantial 2.000 minimal 3.400 5.900 9.600 1.300 minimal substantial 1.300 minimal	1.300 23.900 3.900 substantial 2.000 minimal 3.400 5.900 9.600 1.300 minimal substantial 1.400 minimal	1.300 23.900 4.000 substantial 2.000 minimal 3.400 5.900 9.600 1.300 minimal substantial 1.400 minimal
Pollution Control Facilities Tombstones and Other Grave Markers Lodgings of Thirty Days or More Garage or Yard Sales Semi-Trailers and Trailers Vessels and Maritime Supplies Sales by Elementary and Secondary Nonprofit, School-Sponsored Clubs and Organizations Interstate Cargo and Passenger Aircraft, Parts and Supplies Sales by Nonprofit Higher Educational School-Sponsored Clubs and Organizations Sales to Motion Picture Companies Admissions to and Purchases by Historical Sites Credit Unions Coin-Operating Bulk Vending Machines Occasional Sales	1.300 23.600 3.800 substantial 2.000 minimal 3.400 5.900 9.600 1.300 minimal substantial 1.300 minimal substantial substantial	1.300 23.900 3.900 substantial 2.000 minimal 3.400 5.900 9.600 1.300 minimal substantial 1.400 minimal substantial	1.300 23.900 4.000 substantial 2.000 minimal 3.400 5.900 9.600 1.300 minimal substantial 1.400 minimal substantial
Pollution Control Facilities Tombstones and Other Grave Markers Lodgings of Thirty Days or More Garage or Yard Sales Semi-Trailers and Trailers Vessels and Maritime Supplies Sales by Elementary and Secondary Nonprofit, School-Sponsored Clubs and Organizations Interstate Cargo and Passenger Aircraft, Parts and Supplies Sales by Nonprofit Higher Educational School-Sponsored Clubs and Organizations Sales to Motion Picture Companies Admissions to and Purchases by Historical Sites Credit Unions Coin-Operating Bulk Vending Machines Occasional Sales Locomotives and Rolling Stock	1.300 23.600 3.800 substantial 2.000 minimal 3.400 5.900 9.600 1.300 minimal substantial 1.300 minimal substantial substantial substantial substantial	1.300 23.900 3.900 substantial 2.000 minimal 3.400 5.900 9.600 1.300 minimal substantial 1.400 minimal substantial substantial substantial	1.300 23.900 4.000 substantial 2.000 minimal 3.400 5.900 9.600 1.300 minimal substantial 1.400 minimal substantial substantial substantial
Pollution Control Facilities Tombstones and Other Grave Markers Lodgings of Thirty Days or More Garage or Yard Sales Semi-Trailers and Trailers Vessels and Maritime Supplies Sales by Elementary and Secondary Nonprofit, School-Sponsored Clubs and Organizations Interstate Cargo and Passenger Aircraft, Parts and Supplies Sales by Nonprofit Higher Educational School-Sponsored Clubs and Organizations Sales to Motion Picture Companies Admissions to and Purchases by Historical Sites Credit Unions Coin-Operating Bulk Vending Machines Occasional Sales Locomotives and Rolling Stock Procurement, Processing or Distribution of Blood or Human Tissue Rate Increase for School Taxes added to Residential Telephone Bills Federal Taxes Imposed on Sales of Tangible Personal Property	1.300 23.600 3.800 substantial 2.000 minimal 3.400 5.900 9.600 1.300 minimal substantial 1.300 minimal substantial 7.300 5.800 6.400	1.300 23.900 3.900 substantial 2.000 minimal 3.400 5.900 9.600 1.300 minimal substantial 1.400 minimal substantial 7.700 6.000 6.400	1.300 23.900 4.000 substantial 2.000 minimal 3.400 5.900 9.600 1.300 minimal substantial 1.400 minimal substantial substantial substantial substantial substantial 6.200 6.400
Pollution Control Facilities Tombstones and Other Grave Markers Lodgings of Thirty Days or More Garage or Yard Sales Semi-Trailers and Trailers Vessels and Maritime Supplies Sales by Elementary and Secondary Nonprofit, School-Sponsored Clubs and Organizations Interstate Cargo and Passenger Aircraft, Parts and Supplies Sales by Nonprofit Higher Educational School-Sponsored Clubs and Organizations Sales to Motion Picture Companies Admissions to and Purchases by Historical Sites Credit Unions Coin-Operating Bulk Vending Machines Occasional Sales Locomotives and Rolling Stock Procurement, Processing or Distribution of Blood or Human Tissue Rate Increase for School Taxes added to Residential Telephone Bills	1.300 23.600 3.800 substantial 2.000 minimal 3.400 5.900 9.600 1.300 minimal substantial 1.300 minimal substantial 5.900 substantial 7.300 5.800	1.300 23.900 3.900 substantial 2.000 minimal 3.400 5.900 9.600 1.300 minimal substantial 1.400 minimal substantial 5.900 minimal substantial 7.700 6.000	1.300 23.900 4.000 substantial 2.000 minimal 3.400 5.900 9.600 1.300 minimal substantial 1.400 minimal substantial substantial substantial substantial 8.200 6.200

Personal services 61.500 Total business services 273.900 Specialized design services 6.700 Computer system designs 69.000 Scientific R&D 7.800 Advertising 33.900 Other professional services 35.100 dealth services 776.300 egal services 100.600 Education services 19.600 Social services 8.500 Engineering, accounting, research, management 212.400 Automotive and miscellaneous repair services 106.000 Amusement and recreational services 3.000 Other services 6.000 Fotal Special Fuels Tax Expenditures 67.731 Egricultural Use 5.700 Bus, Taxicab and Certain Senior Citizen's Programs Refunds 0.428 Dealer's Monthly Reporting Allowance 3.600 Bon-Highway Use 34.200 Railroad Companies 21.800 Religious, Charitable or Educational Use 0.441 Residential Heating 1.200	0.000 0.000 minimal 38.000 1.800 0.400 25.000 0.110 0.270 0.083 minimal	0.000 0.000 minimal 40.000 1.800
H Sales	minimal 38.000 1.800 0.400 25.000 0.110 0.270 0.083 minimal	minimal 40.000
et Fuel 36,000 Repair Parts for Large Trucks 1,700 Jonated Goods 0,350 Centucky Enterprise Initiative 45,000 Charler Bus Repair & Replacement Parts 0,100 Jounty Fair Admissions 0,270 Vater Withdrawal Fees Paid to Kentucky River Authority 0,083 Interstate Business Communications Services minimal restate Business Communications Services Pay Phones 0,200 Construction Expenses for Near Zero Emission Power Plants 0,000 Lew and Replacement Machinery or Equipment for Energy Efficient Projects 0,000 Construction Expenses for Alternative Fuel or Gasification Facility 0,000 Construction Expenses for Alternative Fuel or Gasification Facility 0,000 Construction Expenses for Alternative Fuel or Gasification Facility 0,000 Construction Expenses for Alternative Fuel or Gasification Facility 0,000 Construction Expenses for Alternative Fuel or Gasification Facility 0,000 Contract Replacement Morris 170,619 Construction Expenses for Alternative Fuel or Gasification Facility 1,000 Correct Acting American Alternative Fuel or Gasification Facility 1,250 <td>38.000 1.800 0.400 25.000 0.110 0.270 0.083 minimal</td> <td>40.000</td>	38.000 1.800 0.400 25.000 0.110 0.270 0.083 minimal	40.000
Repair Parts for Large Trucks	1.800 0.400 25.000 0.110 0.270 0.083 minimal	
Donated Goods	0.400 25.000 0.110 0.270 0.083 minimal	1.800
Centucky Enterprise Initiative	25.000 0.110 0.270 0.083 minimal	0.450
charter Bus Repair & Replacement Parts 0.100 County Fair Admissions 0.270 Vater Withdrawal Fees Paid to Kentucky River Authority 0.083 Airch Polith Agrand Fees Paid to Kentucky River Authority 0.083 Airch Polith Agrand Fees Paid to Kentucky River Authority 0.083 Airch Polith Agrand Fees Paid to Kentucky River Authority 0.000 Ponstruction Expenses for Near Zero Emission Power Plants 0.000 Construction Expenses for Near Zero Emission Power Plants 0.000 Construction Expenses for Alternative Fuel or Gasification Facility 0.000 Subtotal for Farming Tax Expenditures 170.619 Investock, Poultry, Ratite Birds, Embryos and Semen, Alpacas, Llamas, Buffallo 170.619 Investock, Poultry, Ratite Birds, Farm Work Stock and Feed, Seeds and Fertilizers 71.600 Ioroses Purchased for Breeding 12.500 Iarm Machinery, Attachments, and Replacements, On-Farm Grain Storage 12.500 Iamas and Alpacas, and Buffalo 53.800 Ivel Used for Farm Purposes 7.900 Valer Used for Farm Purposes 7.900 Value Water 0.059 Iquine Water 0.035 Ioroses	0.110 0.270 0.083 minimal	0.450 25.000
Doubty Fair Admissions 0.270	0.270 0.083 minimal	0.120
Vater Withdrawal Fees Paid to Kentucky River Authority 1.083 minimal vay Phones 2.020 construction Expenses for Near Zero Emission Power Plants 2.000 construction Expenses for Near Zero Emission Power Plants 2.000 construction Expenses for Near Zero Emission Power Plants 3.000 construction Expenses for Alternative Fuel or Gasification Facility 3.000 construction Expenses for Alternative Fuel or Gasification Facility 3.000 construction Expenses for Alternative Fuel or Gasification Facility 3.000 construction Expenses for Alternative Fuel or Gasification Facility 3.000 construction Expenses for Alternative Fuel or Gasification Facility 3.000 construction Expenses for Alternative Fuel or Gasification Facility 3.000 construction Facility 3.000 construc	0.083 minimal	0.120
Interstate Business Communications Services	minimal	0.083
Construction Expenses for Near Zero Emission Power Plants 0.000		minimal
lew and Replacement Machinery or Equipment for Energy Efficient Projects Construction Expenses for Alternative Fuel or Gasification Facility Dubtoal for Farming Tax Expenditures Ivestock, Poultry, Ratite Birds, Embryos and Semen, Alpacas, Llamas, Buffalo, Farm Work Stock and Feed, Seeds and Fertilizers Ivestock, Poultry, Ratite Birds, Embryos and Semen, Alpacas, Llamas, Buffalo, Farm Work Stock and Feed, Seeds and Fertilizers Ivestock, Poultry, Attachments, and Replacements, On-Farm Grain Storage racilities, and On-Farm Facilities for Raising Chickens, Livestock, Ratite Birds, Iamas and Alpacas, and Buffalo Ivel Used for Farm Purposes Ive	0.200	0.200
Construction Expenses for Alternative Fuel or Gasification Facility 0.000 subtotal for Farming Tax Expenditures 170.619 investock, Poultry, Ratite Birds, Embryos and Semen, Alpacas, Llamas, Furfalo, Farm Work Stock and Feed, Seeds and Fertilizers 71.600 forses Purchased for Breeding 12.500 farm Machinery, Attachments, and Replacements, On-Farm Grain Storage acilities, and On-Farm Facilities for Raising Chickens, Livestock, Ratite Birds, Iamas and Alpacas, and Buffalo 53.800 fuel Used for Farm Purposes 7.900 fuel Used for Farm Purposes 9.0.059 fequine Water used for Farm Purposes 9.0.059 fequine Water 9.0.059 for Farm Purposes 9.0.059	0.000	0.000
ivestock, Poultry, Ratite Birds, Embryos and Semen, Alpacas, Llamas, Buffalo, Farm Work Stock and Feed, Seeds and Fertilizers 71.600 blorses Purchased for Breeding 12.500 ironses Purchased for Farm Purposes 12.500 ironses Library 12.500 ironses Library 12.500 ironses Library 12.500 ironses Library 12.500 ironses Less Than Two Poses 12.500 ironses Less Than Two Years of Age 19.000 ironses Services 19.500 ironses Services 19.500 ironses Services 19.500 ironses Services 19.500 ironses Sepecialized design services 19.500 ironses Servi	3.700	3.700
ivestock, Poultry, Ratite Birds, Embryos and Semen, Alpacas, Llamas, Buffalo, Farm Work Stock and Feed, Seeds and Fertilizers 71.600 dorses Purchased for Breeding farm Machinery, Attachments, and Replacements, On-Farm Grain Storage racilities, and On-Farm Facilities for Raising Chickens, Livestock, Ratite Birds, lamas and Alpacas, and Buffalo viel Used for Farm Purposes Vater Used for Farm	11.900	21.300
Buffalo, Farm Work Stock and Feed, Seeds and Fertilizers 71.600 Horses Purchased for Breeding 12.500 Farm Machinery, Attachments, and Replacements, On-Farm Grain Storage 53.800 Facilities, and On-Farm Facilities for Raising Chickens, Livestock, Ratite Birds, Iamas and Alpacas, and Buffalo 53.800 Livel Used for Farm Purposes 7.900 Vater Used for Farm Purposes 0.059 Equine Water 0.059 Equine Water 0.059 Equine Water 0.035 Voirses Less Than Two Years of Age 19.000 Form Chemicals 5.500 Otal for Excluded Services 19.000 Personal services 61.500 Otal business services 61.500 Otal business services 67.00 Computer system designs 69.000 Scientific R&D 7.800 Advertising 33.900 Advertising 33.900 Advertising 33.900 Advertising 35.100 Idealth services 776.300 egal services 19.600 Advertising	177.334	184.553
12.500 1		
arm Machinery, Attachments, and Replacements, On-Farm Grain Storage acilities, and On-Farm Facilities for Raising Chickens, Livestock, Ratite Birds, Iamas and Alpacas, and Buffalo 53.800 Vater Used for Farm Purposes 7.900 Vater Used for Farm Purposes 9.0.59 Equine Water 9.0.59 Equine Water 9.0.59 Equine Water 9.0.59 Equine Water 9.0.35 Identify Storage 9.0.35 Iden	74.600	77.700
Cacilities, and On-Farm Facilities for Raising Chickens, Livestock, Ratite Birds, Iamas and Alpacas, and Buffalo	12.900	13.300
Ilamas and Alpacas, and Buffalo 53.800 Iuel Used for Farm Purposes 7.900 Vater Used for Farm Purposes 0.059 Iquia Culture 0.059 Iquia culture 0.166 Iwine and Wire 0.035 Iorses Less Than Two Years of Age 19.000 Iama Services 1,636.800 Iama Services 1,636.800 Iama Services 61.500 Iama Services 77.800 Iama Services 77.800 Iama Services 77.800 Iama Services 77.800 Iama Services 100.600 Iama Services 100		
Tuel Used for Farm Purposes 7.900	F6 000	E9 400
Water Used for Farm Purposes 0.059 Equine Water 0.059 Equine Water 0.059 Wine and Wire 0.035 Horses Less Than Two Years of Age 19.000 Farm Chemicals 5.500 Fotal for Excluded Services 1,636.800 Personal services 61.500 Sotal business services 273.900 Specialized design services 6.700 Computer system designs 69.000 Scientific R&D 7.800 Advertising 33.900 Wher professional services 35.100 dealth services 776.300 egal services 100.600 ducation services 19.600 social services 8.500 engineering, accounting, research, management 212.400 automotive and miscellaneous repair services 106.000 automotive and miscellaneous repair services 6.000 Ottal Special Fuels Tax Expenditures 6.7731 Agricultural Use 5.700 Bus, Taxicab and Certain Senior Citizen's Programs Refunds 0.428	56.000 8.200	58.400 8.600
Equine Water 0.059 Equine Ulture 0.166 wine and Wire 0.035 dorses Less Than Two Years of Age 19.000 arm Chemicals 5.500 Total for Excluded Services 1,636.800 Personal services 61.500 Total business services 273.900 Specialized design services 6.700 Computer system designs 69.000 Scientific R&D 7.800 devertising 33.900 Other professional services 35.100 dealth services 776.300 legal services 100.600 deducation services 19.600 social services 8.500 engineering, accounting, research, management 212.400 automotive and miscellaneous repair services 106.000 automotive and miscellaneous repair services 6.000 Total Special Fuels Tax Expenditures 67.731 grigicultural Use 5.700 sus, Taxicab and Certain Senior Citizen's Programs Refunds 0.428 bealer's Monthly Reporting Allowance 36.00 <td>0.061</td> <td>0.064</td>	0.061	0.064
Quaculture	0.061	0.064
wine and Wire 0.035 dorses Less Than Two Years of Age 19.000 farm Chemicals 5.500 fotal for Excluded Services 1,636.800 Personal services 61.500 Corputer System design services 6.700 Computer system designs 69.000 Scientific R&D 7.800 Individual design services 35.100 Scientific services 776.300 dealth services 776.300 degal services 100.600 ductation services 19.600 docial services 8.500 Engineering, accounting, research, management 212.400 Automotive and miscellaneous repair services 106.000 Invasement and recreational services 3.000 Other services 6.000 Total Special Fuels Tax Expenditures 67.731 Orgicultural Use 5.700 Bus, Taxicab and Certain Senior Citizen's Programs Refunds 0.428 Dealer's Monthly Reporting Allowance 3.600 Ion-Highway Use 34.200 Religious, Charitable or Educational Use <td>0.176</td> <td>0.187</td>	0.176	0.187
19.000 1	0.036	0.038
Farm Chemicals 5.500 Total for Excluded Services 1,636.800 Personal services 61.500 fotal business services 273.900 Specialized design services 6.700 Computer system designs 69.000 Scientific R&D 7.800 kdvertising 33.900 Other professional services 35.100 dealth services 776.300 egal services 100.600 ducation services 19.600 social services 8.500 automotive and miscellaneous repair services 106.000 automotive and miscellaneous repair services 106.000 automotive and recreational services 3.000 other services 6.000 otal Special Fuels Tax Expenditures 67.731 agricultural Use 5.700 bus, Taxicab and Certain Senior Citizen's Programs Refunds 0.428 bealer's Monthly Reporting Allowance 3.600 lon-Highway Use 34.200 Religious, Charitable or Educational Use 0.441 Residential Heating 1.20	19.600	20.200
Personal services 61.500 Total business services 273.900 Specialized design services 6.700 Computer system designs 69.000 Scientific R&D 7.800 Advertising 33.900 Other professional services 35.100 dealth services 776.300 egal services 100.600 Education services 19.600 Social services 8.500 Engineering, accounting, research, management 212.400 Automotive and miscellaneous repair services 106.000 Amusement and recreational services 3.000 Other services 6.000 Fotal Special Fuels Tax Expenditures 67.731 Egricultural Use 5.700 Bus, Taxicab and Certain Senior Citizen's Programs Refunds 0.428 Dealer's Monthly Reporting Allowance 3.600 Bon-Highway Use 34.200 Railroad Companies 21.800 Religious, Charitable or Educational Use 0.441 Residential Heating 1.200	5.700	6.000
Total business services 273.900 Specialized design services 6.700 Computer system designs 69.000 Scientific R&D 7.800 Advertising 33.900 Other professional services 35.100 dealth services 776.300 egal services 100.600 Education services 19.600 Social services 8.500 Engineering, accounting, research, management 212.400 Automotive and miscellaneous repair services 106.000 Amusement and recreational services 3.000 Other services 6.000 Total Special Fuels Tax Expenditures 67.731 Agricultural Use 5.700 Bus, Taxicab and Certain Senior Citizen's Programs Refunds 0.428 Dealer's Monthly Reporting Allowance 3.600 Jon-Highway Use 34.200 Religious, Charitable or Educational Use 0.441 Residential Heating 1.200	1,759.400	1,888.700
Specialized design services 6.700 Computer system designs 69.000 Scientific R&D 7.800 Advertising 33.900 Other professional services 35.100 Health services 776.300 egal services 100.600 Education services 19.600 Social services 8.500 Engineering, accounting, research, management 212.400 Automotive and miscellaneous repair services 106.000 Amusement and recreational services 3.000 Other services 6.000 Total Special Fuels Tax Expenditures 67.731 Agricultural Use 5.700 Bus, Taxicab and Certain Senior Citizen's Programs Refunds 0.428 Dealer's Monthly Reporting Allowance 3.600 Jon-Highway Use 34.200 Religious, Charitable or Educational Use 0.441 Residential Heating 1.200	64.700	68.200
Computer system designs 69.000 Scientific R&D 7.800 Advertising 33.900 Other professional services 35.100 Health services 776.300 Legal services 100.600 Education services 19.600 Social services 8.500 Engineering, accounting, research, management 212.400 Automotive and miscellaneous repair services 106.000 Amusement and recreational services 3.000 Other services 6.000 Fotal Special Fuels Tax Expenditures 67.731 Agricultural Use 5.700 Bus, Taxicab and Certain Senior Citizen's Programs Refunds 0.428 Dealer's Monthly Reporting Allowance 3.600 Ann-Highway Use 34.200 Religious, Charitable or Educational Use 0.441 Residential Heating 1.200	297.000	322.600
Scientific R&D 7.800 Advertising 33.900 Other professional services 35.100 Health services 776.300 Health services 100.600 Health services 19.600 Health services 106.000 Health se	7.200	7.800
Advertising 33.900 Other professional services 35.100 Health services 776.300 Legal services 100.600 Education services 19.600 Social services 8.500 Engineering, accounting, research, management 212.400 Automotive and miscellaneous repair services 106.000 Amusement and recreational services 3.000 Other services 6.000 Fotal Special Fuels Tax Expenditures 67.731 Agricultural Use 5.700 Bus, Taxicab and Certain Senior Citizen's Programs Refunds 0.428 Dealer's Monthly Reporting Allowance 3.600 Aon-Highway Use 34.200 Religious, Charitable or Educational Use 0.441 Residential Heating 1.200	74.800	81.200
Other professional services 35.100 Health services 776.300 Legal services 100.600 Education services 19.600 Social services 8.500 Engineering, accounting, research, management 212.400 Automotive and miscellaneous repair services 106.000 Amusement and recreational services 3.000 Other services 6.000 Fotal Special Fuels Tax Expenditures 67.731 Agricultural Use 5.700 Bus, Taxicab and Certain Senior Citizen's Programs Refunds 0.428 Dealer's Monthly Reporting Allowance 3.600 Ann-Highway Use 34.200 Religious, Charitable or Educational Use 0.441 Residential Heating 1.200	8.500 36.700	9.200 39.900
dealth services 776.300 degal services 100.600 Education services 19.600 Social services 8.500 Engineering, accounting, research, management 212.400 Automotive and miscellaneous repair services 106.000 Amusement and recreational services 3.000 Other services 6.000 Fotal Special Fuels Tax Expenditures 67.731 Agricultural Use 5.700 Bus, Taxicab and Certain Senior Citizen's Programs Refunds 0.428 Dealer's Monthly Reporting Allowance 3.600 Aon-Highway Use 34.200 Religious, Charitable or Educational Use 0.441 Residential Heating 1.200	38.000	41.300
degal services 100.600 Education services 19.600 Social services 8.500 Engineering, accounting, research, management 212.400 Automotive and miscellaneous repair services 106.000 Amusement and recreational services 3.000 Other services 6.000 Fotal Special Fuels Tax Expenditures 67.731 Agricultural Use 5.700 Bus, Taxicab and Certain Senior Citizen's Programs Refunds 0.428 Dealer's Monthly Reporting Allowance 3.600 Aon-Highway Use 34.200 Railroad Companies 21.800 Religious, Charitable or Educational Use 0.441 Residential Heating 1.200	832.300	888.400
19.600 1	109.100	118.500
Social services 8.500 Engineering, accounting, research, management 212.400 Automotive and miscellaneous repair services 106.000 Amusement and recreational services 3.000 Other services 6.000 Fotal Special Fuels Tax Expenditures 67.731 Agricultural Use 5.700 Bus, Taxicab and Certain Senior Citizen's Programs Refunds 0.428 Dealer's Monthly Reporting Allowance 3.600 Ann-Highway Use 34.200 Railroad Companies 21.800 Religious, Charitable or Educational Use 0.441 Residential Heating 1.200	21.000	22.400
Automotive and miscellaneous repair services Automotive and miscellaneous repair services Automotive and recreational services Automotive and miscellaneous repair services Automotive and miscellaneous repair services Automotive and miscellaneous and automotive	9.000	9.400
Automotive and miscellaneous repair services Automotive and miscellaneous repair services Automotive and recreational services Automotive and miscellaneous repair services Automotive and miscellaneous repair services Automotive and miscellaneous and automotive	230.400	250.200
Other services 6.000 Total Special Fuels Tax Expenditures 67.731 Agricultural Use 5.700 Bus, Taxicab and Certain Senior Citizen's Programs Refunds 0.428 Dealer's Monthly Reporting Allowance 3.600 Ion-Highway Use 34.200 Railroad Companies 21.800 Religious, Charitable or Educational Use 0.441 Residential Heating 1.200	111.600	117.600
Total Special Fuels Tax Expenditures Agricultural Use Sus, Taxicab and Certain Senior Citizen's Programs Refunds Dealer's Monthly Reporting Allowance Solon-Highway Use Railroad Companies Religious, Charitable or Educational Use Residential Heating 67.731 5.700 67.731	3.300	3.500
Agricultural Use 5.700 Sus, Taxicab and Certain Senior Citizen's Programs Refunds 0.428 Dealer's Monthly Reporting Allowance 3.600 Jon-Highway Use 34.200 Railroad Companies 21.800 Religious, Charitable or Educational Use 0.441 Residential Heating 1.200	6.300	6.700
Agricultural Use 5.700 Sus, Taxicab and Certain Senior Citizen's Programs Refunds 0.428 Dealer's Monthly Reporting Allowance 3.600 Jon-Highway Use 34.200 Railroad Companies 21.800 Religious, Charitable or Educational Use 0.441 Residential Heating 1.200		
Bus, Taxicab and Certain Senior Citizen's Programs Refunds Dealer's Monthly Reporting Allowance Solon-Highway Use Railroad Companies Religious, Charitable or Educational Use Residential Heating 0.428 0.428 0.428 0.428 0.428 0.429 0.4	73.433	75.775
Dealer's Monthly Reporting Allowance 3.600 Non-Highway Use 34.200 Railroad Companies 21.800 Religious, Charitable or Educational Use 0.441 Residential Heating 1.200	6.100	6.300
Non-Highway Use 34.200 Railroad Companies 21.800 Religious, Charitable or Educational Use 0.441 Residential Heating 1.200	0.465	0.480
Railroad Companies 21.800 Religious, Charitable or Educational Use 0.441 Residential Heating 1.200	3.900	4.000
Religious, Charitable or Educational Use 0.441 Residential Heating 1.200	37.200 23.600	38.400 24.400
Residential Heating 1.200	0.479	0.494
	1.300	1.300
State and Local Government Use 0.317	0.344	0.356
Vatercraft 0.045	0.045	0.045
3.010	2.3.0	2.0.0
otal Tobacco Taxes Expenditures 1.300	1.300	1.300
Compensation Allowed Wholesaler 1.300		1.300
	1.300	
otal Earmarked Funds 40.270	1.300	72.419
horoughbred Development Fund-Pari-mutuel Tax 6.800	70.475	6.800

	FY08	FY09	FY10
Equine Industry Program Trust and Revolving Fund – Pari-mutuel Tax	0.490	0.490	0.490
Higher Education Equine Trust and Revolving Fund – Pari-mutuel Tax	0.460	0.460	0.460
Standardbred Development Fund – Pari-mutuel Tax	0.180	0.180	0.180
Tobacco Enforcement Program – Tobacco Tax	0.590	0.590	0.590
Kentucky Transportation Center – Motor Fuels Tax	0.190	0.190	0.190
Tobacco Research Trust Fund – Cigarette Tax	2.700	2.700	2.700
Equine Drug Research – Pari-mutuel Tax	0.450	0.450	0.450
Kentucky Aviation Economic Development Fund – Sales Tax	5.600	5.700	5.800
Tax Increment Financing – Various Taxes	3.310	32.815	33.959
Kentucky Thoroughbred Breeders Incentive Fund	15.600	16.000	16.500
Kentucky Standardbred Breeders Incentive Fund	2.500	2.600	2.700
Kentucky Horse Breeders Incentive Fund	1.400	1.500	1.600
County Clerk Share for Collection of Nonresident Sales Tax	0.100	0.150	0.150

Tax Expenditures by Program (\$ millions)

Tax Type		FY08	FY09	FY10
	Agricultural Development	207.920	215.636	224.654
Gasoline Tax	Agricultural Exemption	0.050	0.053	0.055
Corporation Income	Qualified Farming Operation Credit	0.000	0.000	0.000
Individual Income	Tobacco Settlement	6.000	6.000	6.000
Corporation Income Individual Income	Tobacco Settlement Income Averaging for Farmers	minimal 3.100	minimal 3.100	minimal 3.300
Inheritance Tax	Assessment of Land at its Agricultural or Horticultural Value	minimal	minimal	minimal
Natural Resources	Limestone Sold or Used for Agricultural Purposes	minimal	minimal	minimal
Real Property Tax	Agricultural and Horticultural Land Assessment	Timmu	minima	- IIIIIIIII
	Protection	0.100	0.100	0.100
Real Property Tax	Agricultural Value of Real Property	31.100	32.700	35.100
Tangible Property Tax		22.500	22.500	22.500
Tangible Property Tax	0	0.310	0.310	0.310
Sales Tax	Livestock, Poultry, Ratite Birds, Embryos and Semen, Alpacas, Llamas,			
	Buffalo, Farm Work Stock and Feed, Seeds and Fertilizers	71.600	74.600	77.700
Sales Tax	Farm Machinery, Attachments, and Replacements, On-Farm Grain Storage Facilities,			
	and On-Farm Facilities for Raising Chickens, Livestock, Ratite Birds, Llamas and			
	Alpacas, and Buffalo	53.800	56.000	58.400
Sales Tax	Fuel Used for Farm Purposes	7.900	8.200	8.600
Sales Tax	Water Used for Farm Purposes	0.059	0.061	0.064
Sales Tax	Aquaculture Twine and Wire	0.166 0.035	0.176 0.036	0.187 0.038
Sales Tax Sales Tax		5.500	5.700	6.000
Special Fuels	Farm Chemicals Agricultural Use	5.700	6.100	6.300
Special Fuels	Agricultural ose	5.700	0.100	0.300
	Banking Support	7.140	7.580	7.900
Corporation Income	Credit Unions	4.900	5.200	5.500
Corporation Income	Real Estate Investment Trust	substantial	substantial	substantial
Individual Income	Financial Institutions Structured as S Corporations	minimal	minimal	minimal
Motor Vehicle	Repossessed Exemption	0.940	0.980	1.000
Sales Tax	Credit Unions	1.300	1.400	1.400
	Charitable Organization Support	559.061	584.649	610.114
Corporation Income	Charitable Contributions	10.700	11.000	11.300
Corporation Income	Leasehold Interest of Property Contributed as Living Quarters for Homeless	0.000	0.000	0.000
Individual Income	Charitable Contributions	176.700	190.700	204.300
Individual Income	Parsonage Allowances	1.800	1.900	2.000
Inheritance Tax	Transfers to Educational, Religious, Charitable, or Certain Governmental Organizations	12.900	12.300	11.700
Inheritance Tax	Class C Beneficiaries	minimal	minimal	minimal
Motor Vehicle	Educational & Charitable Organizations	1.300	1.300	1.300
Real Property Tax	Real Property Owned by Exempt Entities	38.500	40.700	42.900
Sales Tax	Non-profit Educational, Charitable and Religious Institutions	316.100	325.600	335.400
Sales Tax	4-H Sales	minimal	minimal	minimal
Sales Tax	Donated Goods	0.350	0.400	0.450
Sales Tax	County Fair Admissions Religious. Charitable or Educational Use	0.270 0.441	0.270 0.479	0.270 0.494
Special Fuels	Religious, Chantable of Educational Ose	0.441	0.479	0.494
	Community Development	47.891	26.563	26.644
Corporation Income	Enterprise Zone Credit	0.050	0.000	0.000
Corporation Income	KEOZ Economic Development Credit	0.000	0.000	0.000
Corporation Income	Homeowner's Associations	0.048	0.050	0.052
Individual Income	Capital Gains - Eminent Domain	minimal	minimal	minimal
Limited Liability Entity	Cooperatives, Homeowners' Assoc., Political Organizations	1.120	1.200	1.250
Limited Liability Entity	Real Estate Investment Trust	0.255	0.295	0.324
	rteal Estate investment riust		-	0.018
Limited Liability Entity	Real Estate Mortgage Investment Conduit	0.018	0.018	
Limited Liability Entity Motor Vehicle	Real Estate Mortgage Investment Conduit Enterprise Zone Exemption	0.018 0.100	0.018 0.000	0.000
Limited Liability Entity Motor Vehicle Motor Vehicle	Real Estate Mortgage Investment Conduit Enterprise Zone Exemption Enterprise Zone Exemption - U Drive-It Tax	0.018 0.100 0.900	0.000	0.000 0.000
Limited Liability Entity Motor Vehicle	Real Estate Mortgage Investment Conduit Enterprise Zone Exemption Enterprise Zone Exemption - U Drive-It Tax Enterprise Zones	0.018 0.100 0.900 0.400	0.000 0.000 0.000	0.000 0.000 0.000
Limited Liability Entity Motor Vehicle Motor Vehicle	Real Estate Mortgage Investment Conduit Enterprise Zone Exemption Enterprise Zone Exemption - U Drive-It Tax	0.018 0.100 0.900	0.000	0.000 0.000
Limited Liability Entity Motor Vehicle Motor Vehicle Sales Tax	Real Estate Mortgage Investment Conduit Enterprise Zone Exemption Enterprise Zone Exemption - U Drive-It Tax Enterprise Zones Kentucky Enterprise Initiative	0.018 0.100 0.900 0.400 45.000	0.000 0.000 0.000 25.000	0.000 0.000 0.000 25.000
Limited Liability Entity Motor Vehicle Motor Vehicle Sales Tax Sales Tax	Real Estate Mortgage Investment Conduit Enterprise Zone Exemption Enterprise Zone Exemption - U Drive-It Tax Enterprise Zones Kentucky Enterprise Initiative Earmarked Funds	0.018 0.100 0.900 0.400 45.000	0.000 0.000 0.000 25.000 70.475	0.000 0.000 0.000 25.000 72.419
Limited Liability Entity Motor Vehicle Motor Vehicle Sales Tax Sales Tax Earmarked Funds	Real Estate Mortgage Investment Conduit Enterprise Zone Exemption Enterprise Zone Exemption - U Drive-It Tax Enterprise Zones Kentucky Enterprise Initiative Earmarked Funds Thoroughbred Development Fund-Pari-mutuel Tax	0.018 0.100 0.900 0.400 45.000 40.270 6.800	0.000 0.000 0.000 25.000 70.475 6.800	0.000 0.000 0.000 25.000 72.419 6.800
Limited Liability Entity Motor Vehicle Motor Vehicle Sales Tax Sales Tax Earmarked Funds Earmarked Funds	Real Estate Mortgage Investment Conduit Enterprise Zone Exemption Enterprise Zone Exemption - U Drive-It Tax Enterprise Zones Kentucky Enterprise Initiative Earmarked Funds Thoroughbred Development Fund-Pari-mutuel Tax Equine Industry Program Trust and Revolving Fund – Pari-mutuel Tax	0.018 0.100 0.900 0.400 45.000 40.270 6.800 0.490	0.000 0.000 0.000 25.000 70.475 6.800 0.490	0.000 0.000 0.000 25.000 72.419 6.800 0.490
Limited Liability Entity Motor Vehicle Motor Vehicle Sales Tax Sales Tax Earmarked Funds Earmarked Funds Earmarked Funds Earmarked Funds	Real Estate Mortgage Investment Conduit Enterprise Zone Exemption Enterprise Zone Exemption - U Drive-It Tax Enterprise Zones Kentucky Enterprise Initiative Earmarked Funds Thoroughbred Development Fund-Pari-mutuel Tax Equine Industry Program Trust and Revolving Fund - Pari-mutuel Tax Higher Education Equine Trust and Revolving Fund - Pari-mutuel Tax	0.018 0.100 0.900 0.400 45.000 40.270 6.800 0.490 0.460	0.000 0.000 0.000 25.000 70.475 6.800 0.490 0.460	0.000 0.000 0.000 25.000 72.419 6.800 0.490 0.460
Limited Liability Entity Motor Vehicle Motor Vehicle Sales Tax Sales Tax Earmarked Funds Earmarked Funds Earmarked Funds Earmarked Funds Earmarked Funds Earmarked Funds	Real Estate Mortgage Investment Conduit Enterprise Zone Exemption Enterprise Zone Exemption - U Drive-It Tax Enterprise Zones Kentucky Enterprise Initiative Earmarked Funds Thoroughbred Development Fund-Pari-mutuel Tax Equine Industry Program Trust and Revolving Fund - Pari-mutuel Tax Higher Education Equine Trust and Revolving Fund - Pari-mutuel Tax Standardbred Development Fund - Pari-mutuel Tax	0.018 0.100 0.900 0.400 45.000 40.270 6.800 0.490 0.460 0.180	0.000 0.000 0.000 25.000 70.475 6.800 0.490 0.460 0.180	0.000 0.000 0.000 25.000 72.419 6.800 0.490 0.460 0.180
Limited Liability Entity Motor Vehicle Motor Vehicle Sales Tax Sales Tax Earmarked Funds	Real Estate Mortgage Investment Conduit Enterprise Zone Exemption Enterprise Zone Exemption - U Drive-It Tax Enterprise Zones Kentucky Enterprise Initiative Earmarked Funds Thoroughbred Development Fund-Pari-mutuel Tax Equine Industry Program Trust and Revolving Fund - Pari-mutuel Tax Higher Education Equine Trust and Revolving Fund - Pari-mutuel Tax Standardbred Development Fund - Pari-mutuel Tax Tobacco Enforcement Program - Tobacco Tax	0.018 0.100 0.900 0.400 45.000 40.270 6.800 0.490 0.460 0.180 0.590	0.000 0.000 0.000 25.000 70.475 6.800 0.490 0.460 0.180 0.590	0.000 0.000 0.000 25.000 72.419 6.800 0.490 0.460 0.180 0.590
Limited Liability Entity Motor Vehicle Motor Vehicle Sales Tax Sales Tax Earmarked Funds Earmarked Funds Earmarked Funds Earmarked Funds Earmarked Funds Earmarked Funds	Real Estate Mortgage Investment Conduit Enterprise Zone Exemption Enterprise Zone Exemption - U Drive-It Tax Enterprise Zones Kentucky Enterprise Initiative Earmarked Funds Thoroughbred Development Fund-Pari-mutuel Tax Equine Industry Program Trust and Revolving Fund - Pari-mutuel Tax Higher Education Equine Trust and Revolving Fund - Pari-mutuel Tax Standardbred Development Fund - Pari-mutuel Tax	0.018 0.100 0.900 0.400 45.000 40.270 6.800 0.490 0.460 0.180	0.000 0.000 0.000 25.000 70.475 6.800 0.490 0.460 0.180	0.000 0.000 0.000 25.000 72.419

Tax Type		FY08	FY09	FY10
Earmarked Funds	Kentucky Aviation Economic Development Fund – Sales Tax	5.600	5.700	5.800
Earmarked Funds	Tax Increment Financing – Various Taxes	3.310	32.815	33.959
Earmarked Funds	Kentucky Thoroughbred Breeders Incentive Fund	15.600	16.000	16.500
Earmarked Funds	Kentucky Standardbred Breeders Incentive Fund	2.500	2.600	2.700
Earmarked Funds	Kentucky Horse Breeders Incentive Fund	1.400	1.500	1.600
Earmarked Funds	County Clerk Share for Collection of Nonresident Sales Tax	0.100	0.150	0.150
	Economic Development	105.950	109.050	111.650
Corporation Income	Kentucky Investment Fund Tax Credit	0.050	0.050	0.050
Corporation Income	Construction of Research Facilities Credit	2.200	2.800	3.500
Tangible Property Tax		33.000	33.000	33.000
Sales Tax	Tourism Attraction Project Credit/Refund	7.400	8.400	9.400
Sales Tax	Interstate Business Communications Services	minimal	minimal	minimal
Sales Tax	Machinery for New and Expanded Industry and Certain Industrial Machinery	63.300	64.800	65.700
Sales Tax	Sales to Motion Picture Companies	minimal	minimal	minimal
	Education Support	31.000	32.700	36.200
Corporation Income	Employer GED Credit	0.000	0.000	0.000
Individual Income	Employer-provided Education Assistance	2.200	2.300	2.400
Individual Income	Exclusion of Scholarship and Fellowship Income	6.400	6.700	7.100
Individual Income	Interest on Educational Loans	2.700	2.700	2.800
Individual Income	Postsecondary Education Tuition Tax Credit	9.000	10.000	12.500
Sales Tax	Sales by Nonprofit Higher Educational School-Sponsored Clubs and Organizations	1.300	1.300	1.300
Sales Tax	Textbooks	3.500	3.800	4.200
Sales Tax	Sales by Elementary and Secondary Nonprofit, School-Sponsored Clubs and Organizations	5.900	5.900	5.900
		0.000	0.000	0.000
	Energy Development and Coal Industry Support	376.971	413.846	429.828
Corporation Income	Biodiesel and Renewable Diesel Tax Credit	1.500	5.000	10.000
Natural Resources	Inactive Crude Oil & Natural Gas Wells	0.100	0.100	0.100
Real Property Tax	Alcohol Production Facilities	0.000	0.000	0.000
Sales Tax Sales Tax	Energy and Energy Producing Fuels Alcohol Production Facilities	25.000 0.000	26.300 0.000	27.500 0.000
Sales Tax	Property Certified as a Fluidized Bed Energy Production Facility	0.000	0.000	0.000
Sales Tax	Residential Utilities	254.600	259.600	260.200
Coal Severance	Transportation Expense	23.700	24.100	24.200
Coal Severance	Thin Seam Tax Credit	0.600	0.600	0.600
Corporation Income	Coal Royalties	minimal	minimal	minimal
Corporation Income	Coal Conversion Credit	0.000	0.000	0.000
Corporation Income	Coal Incentive Tax Credit	0.001	0.001	0.097
Corporation Income	Ethanol and Cellulosic Ethanol Credit	0.000	10.000	10.000
Limited Liability Entity	Certified Fluidized Bed Energy Production Facility	0.000	0.000	0.000
Limited Liability Entity	Alcohol Production Facility Publicly Traded Partnerships	0.158 1.112	0.166 1.179	0.181 1.250
Limited Liability Entity Sales Tax	Coal Used in the Manufacture of Electricity	70.200	71.200	70.700
Sales Tax	New and Replacement Machinery and Equipment for Energy Efficient Projects	0.000	3.700	3.700
Sales Tax	Construction Expenses for Alternative Fuel or Gasification Facility	0.000	11.900	21.300
	Environmental Concernation and Historical Presentation	20.020	39.532	20 522
Coal Severance	Environmental Conservation and Historical Preservation Coal Used to Burn Solid Waste	39.232 0.000	0.000	39.532
Corporation Income	Recycling Credit	4.000	4.000	4.000
Corporation Income	Environmental Remediation Tax Credit	1.000	1.000	1.000
Corporation Income	Environmental Stewardship Tax Credit	5.000	5.000	5.000
Corporation Income	Clean Coal Incentive Credit	0.000	0.000	0.000
Individual Income	Recycling and/or Composting Equipment	1.200	1.200	1.200
Liquefied Petroleum	Approved Carburetion Systems	0.001	0.001	0.001
Real Property Tax	Environmental Remediation Property	0.002	0.002	0.002
Sales Tax	Recycling Machinery and Equipment	1.300	1.300	1.300
Sales Tax	Pollution Control Facilities	23.600	23.900	23.900
Sales Tax	Admissions to and Purchases by Historical Sites	substantial	substantial	substantial
Sales Tax	Construction Expenses for Near Zero Emission Power Plants	0.000	0.000	0.000
Individual Income	Historic Preservation Tax Credit Historic Vehicles	3.000 0.129	3.000 0.129	3.000 0.129
Tangible Property Tax	I HOLDING A CHINGEO	0.129	0.129	0.129
	Equine Industry Support	31.559	32.561	33.564
Sales Tax	Horses Purchased for Breeding	12.500	12.900	13.300
Sales Tax	Equine Water	0.059	0.061	0.064
Sales Tax	Horses Less Than Two Years of Age	19.000	19.600	20.200

Sales Tax Personal services 61,500 84,700 82,73 90 227,900 327,000 322,00 382,300 882,300 982,300	Tax Type		FY08	FY09	FY10
Sales Tax		Excluded Services	1,636.800	1,759.400	1,888.700
Sales Tax	Sales Tax	Personal services	61.500	64.700	68.200
Sales Tax	Sales Tax	Business services	273.900	297.000	322.600
Sales Tax	Sales Tax	Health services	776.300		888.400
Sales Tax Social services 8.500 9.000 9.00 9.00 9.00 200.0 200.0 250.0	Sales Tax		100.600	109.100	118.500
Sales Tax	Sales Tax	Education services			22.400
Sales Tax Automotive and miscellaneous repair services 105,000 111,800 117,800 3,000 3,000 3,000 3,000 3,000 3,000 3,000 3,000 3,000 3,000 3,000 3,000 3,000 3,000 3,000 3,500 3,900 3,600 3,000 3,500 3,900 3,67,00 3,900 3,67,00 3,900 3,67,00 3,900 3,67,00 3,900 3,67,00 3,900 4,100 3,600 4,130 4,300 4,300 4,300 4,300 4,000 <td></td> <td></td> <td></td> <td></td> <td>9.400</td>					9.400
Sales Tax			212.400	230.400	250.200
Sales Tax	Sales Tax	Automotive and miscellaneous repair services	106.000	111.600	117.600
Sales Tax	Sales Tax	Amusement and recreational services	3.000		3.500
Sales Tax	Sales Tax	Other services	6.000	6.300	6.700
Existing Business Support S22.651 859.692 85.62 85.0	Sales Tax		33.900	36.700	39.900
Nicoholic Beverage	Sales Tax	Other Professional Services	35.100	38.000	41.300
Nicoholic Beverage		Existing Business Support	822.651	859.692	885.622
Comparation Income Dividend Income Dividend Income 180.300 43.50 35.50 3	Alcoholic Royorago				
Corporation Income	•	·			
Department 15.400 14.200					
Individual Income Net Operating Loss Deduction Substantial Substantial Individual Income Installment Sales 3,000 3,100	_				
Individual Income		, ,			
Limited Labbility Entity, imited Labor Costs of Good Sold, Bulk Delivery Charges, and Indirect Labor 129.400 133.300 137.30 Limited Labbility Entity, Imited Labbility Entity, Imited Labbility Entity Personal Service Corporations 0.175 0.277 0.227 0.227 0.227 0.227		, ,			
Limited Liability Entity, imited Liability Entity Open-End Registered Investment Companies 0.001 0.001 0.001 Limited Liability Entity (175 0.175 <t< td=""><td></td><td></td><td></td><td></td><td></td></t<>					
Limited Liability Entity Personal Service Corporations 0.175 0.175 0.175 0.175 0.175 0.175 0.175 0.175 0.175 0.150 0.160 0.163 0.16 0.163 0.16 0.163 0.16 0.163 0.16 0.163 0.16 0.104 0.108 0.11 1.000 0.104 0.108 0.11 1.000 1.000 0.10 0.10 0.10 0.10 0.10 0.10 0.11 0.10 0.10 0.10 0.10 0.11 0.10 0.11 0.10 0.11 0.10 0.10 0.10 0.10 0.10 0.10 0.10 0.12 0.12					
Limited Liability Entity, Montor Vehicle Change in Business Structure 0.150 0.150 0.150 0.270 0.027 0.277 0.028 0.028 0.028 0.027					
Motor Vehicle Change in Business Structure 0.280 0.270 0.27 Motor Vehicle Transfers between a Limited Liability Company and its Members 0.630 0.650 0.67 Motor Vehicle Transfers between a Subsidiary and a Parent Corporation 0.160 0.163 0.16 Motor Vehicle Parthership Interests 0.104 0.108 0.11 Iangible Property Tax Insurance Company Transfers 0.104 0.108 0.11 Iangible Property Tax Insurance Company Transfers 16.500 17.400 17.400 Iangible Property Tax Insurance Company Transfers 16.500 17.400 17.400 Iangible Property Tax Insurance Company Transfers 16.500 17.400 17.400 Iangible Property Tax Insurant Gods 11.600 17.400 17.400 Iangible Property Tax Insurant Gods 126.500 226.700 233.500 246.700 233.500 246.700 233.500 240.700 233.500 240.700 233.500 240.700 233.500 240.700 235.500 240.700					
Motor Vehicle Transfers between a Limited Liability Company and its Members 0.830 0.550 0.67 Motor Vehicle Transfers between a Subsidiary and a Parent Corporation 0.160 0.163 0.161 Motor Vehicle Insurance Company Transfers 0.104 0.108 0.11 Rangible Property Tax Burnsish Interests 71.500 75.000 78.00 Rangible Property Tax In-Transit Goods 15.500 17.400 <td></td> <td></td> <td></td> <td></td> <td></td>					
Motor Vehicle Transfers between a Subsidiary and a Parent Corporation 0.160 0.163 0.16 Motor Vehicle Partnership Interests 0.104 0.108 0.11 Motor Vehicle Insurance Company Transfers 0.104 0.108 0.11 Tangible Property Tax Tarist Gods 11.500 75.000 78.00 Tangible Property Tax Tarist Gods 11.500 17.00 78.00 Sales Tax Labor or Services Used in Property Sold 226.700 233.500 240.50 Sales Tax Labor or Services Used in Property Sold 226.700 233.500 240.50 Sales Tax Labor or Services Used Reporting 0.825 </td <td></td> <td></td> <td></td> <td></td> <td></td>					
Motor Vehicle Partnership Interests 0.104 0.108 0.11 Indestry Patrice Insurance Company Transfers 0.104 0.108 0.11 Iangible Property Tax Business Inventories 71.500 75.000 78.80 Iangible Property Tax In-Transit Goods 16.500 17.400 17.40 Iangible Property Tax In-Transit Goods 16.500 17.400 17.40 Jales Tax Labor or Services Used in Property Sold 226.700 233.500 240.50 Jales Tax Coin-Operating Bulk Wending Machines minimal minim					
Insurance Company Transfers 0.104 0.108 0.11					
Tangible Property Tax In-Transit Goods Tangible Property Tax In-Transit Goods Tangible Property Tax In-Transit Goods Tangible Property Tax Motor Vehicles with a Salvage Title minimal minim					
Tangible Property Tax Motor Vehicles with a Salvage Title minimal minima	Motor venicle	Insurance Company Transfers			
Imagible Property Tax					
Sales Tax	Tangible Property Tax	In-Transit Goods			
Sales Tax Coin-Operating Bulk Vending Machines minimal Min					
Alcoholic Beverage		. ,			
Tobacco Tax					
Dealer's Monthly Reporting Allowance 10.100 10.900 11.30					
Sales Tax		· ·			
Pay Phones		, , ,			
Dealer's Monthly Reporting Allowance 0.002 0.002 0.002 0.002 0.002 0.002 0.002 0.002 0.002 0.002 0.003					
Retailers' Compensation for Collecting and Remitting the Tax					
Tangible Property Tax					0.00-
Telephonic Equipment 63.100 66.500 70.00			21.200	30.400	31.800
Special Fuels			63.100	66.500	70.000
Special Fuels	Special Fuels	Dealer's Monthly Reporting Allowance	3.600	3.900	4.000
Assistance for Adopted Foster Children and Foster Care Payments 2.800 3.000 3.20					38.400
Assistance for Adopted Foster Children and Foster Care Payments 2.800 3.000 3.20					
Individual Income Employer-provided Child Care Exclusions 3.400 3.600 3.70 Individual Income Personal and Dependent Tax Credits 87.000 88.000 89.00 Individual Income Interest on Life Insurance Savings 65.400 74.700 83.00 Individual Income Capital Gains at Death 117.900 120.700 124.70 Individual Income Child and Dependent Care Expenses 7.600 7.700 7.80 Individual Income Child and Dependent Care Expenses 7.600 7.700 7.80 Individual Income Child and Dependent Care Expenses 60.900 57.900 55.000 Individual Income Capital Gains at Death 60.900 57.900 55.000 Individual Income Capital Gains at Death 60.900 57.900 55.000 Individual Income Cass A Beneficiaries Individual Income Individual In					
Notividual Income Personal and Dependent Tax Credits 87.000 88.000 89.00					3.200
Interest on Life Insurance Savings 65.400 74.700 83.00			3.400	3.600	3.700
ndividual Income Capital Gains at Death 117.900 120.700 124.70 ndividual Income Child and Dependent Care Expenses 7.600 7.700 7.80 nheritance Tax Class A Beneficiaries 60.900 57.900 55.00 nheritance Tax Class B Beneficiaries minimal minim	Individual Income	Personal and Dependent Tax Credits	87.000	88.000	89.000
ndividual Income Child and Dependent Care Expenses 7.600 7.700 7.80 nheritance Tax Class A Beneficiaries 60.900 57.900 55.00 nheritance Tax Class B Beneficiaries minimal mini	Individual Income	Interest on Life Insurance Savings	65.400	74.700	83.000
nheritance Tax Class A Beneficiaries 60.900 57.900 55.00 nheritance Tax Class B Beneficiaries minimal	Individual Income	Capital Gains at Death	117.900	120.700	124.700
nheritance Tax	Individual Income	Child and Dependent Care Expenses	7.600	7.700	7.800
nheritance Tax	Inheritance Tax		60.900	57.900	55.000
nheritance Tax Certificates of Deposit Exempt from the Contemplation of Death Rule minimal	Inheritance Tax	Class B Beneficiaries	minimal	minimal	minima
Inheritance Tax Certificates of Deposit Exempt from the Contemplation of Death Rule minimal minim	Inheritance Tax	Life Insurance Proceeds	substantial	substantial	substantia
Inheritance Tax Recurring Tax Credits minimal nhimmal nhimmal minimal minimal minimal minimal minimal minimal minimal nhimmal minimal minimal minimal nhimmal minimal minimal nhimmal ninimal nhimmal ninimal ninimal nhimmal ninimal nhimmal ninimal nhimmal ninimal nhimmal ninimal nhimmal ninimal nhimmal ninimal <	Inheritance Tax	Certificates of Deposit Exempt from the Contemplation of Death Rule	minimal	minimal	minima
Inheritance Tax Discount for Early Payment of Tax 1.200 1.100 1.00 Individual Income Basis of Capital Gains on Gifts 2.500 2.600 4.20 Motor Vehicle Immediate Family Member 16.900 17.600 18.00 Motor Vehicle Transfers by Will or Court Order 2.900 3.000 3.10 Sales Tax Tombstones and Other Grave Markers 3.800 3.900 4.00 Federal Government Support 10.800 10.900 10.90 Sales Tax Federal Taxes Imposed on Sales of Tangible Personal Property 6.400 6.400 6.400	Inheritance Tax		minimal		minima
Individual Income Basis of Capital Gains on Gifts 2.500 2.600 4.20					1.000
Motor Vehicle Immediate Family Member 16.900 17.600 18.00 Motor Vehicle Transfers by Will or Court Order 2.900 3.000 3.10 Sales Tax Tombstones and Other Grave Markers 3.800 3.900 4.00 Federal Government Support 10.800 10.900 10.90 Sales Tax Federal Taxes Imposed on Sales of Tangible Personal Property 6.400 6.400 6.400					4.200
Motor Vehicle Transfers by Will or Court Order 2.900 3.000 3.10 Sales Tax Tombstones and Other Grave Markers 3.800 3.900 4.00 Federal Government Support 10.800 10.900 10.90 Sales Tax Federal Taxes Imposed on Sales of Tangible Personal Property 6.400 6.400 6.400					18.000
Sales Tax Tombstones and Other Grave Markers 3.800 3.900 4.00 Federal Government Support 10.800 10.900 10.90 Sales Tax Federal Taxes Imposed on Sales of Tangible Personal Property 6.400 6.400 6.400					3.100
Sales Tax Federal Taxes Imposed on Sales of Tangible Personal Property 6.400 6.400 6.400	Sales Tax				4.000
Sales Tax Federal Taxes Imposed on Sales of Tangible Personal Property 6.400 6.400 6.400					
Sales I ax Federal Taxes Imposed on Sales of Tangible Personal Property 6.400 6.400 6.400					10.900
		Federal Taxes Imposed on Sales of Tangible Personal Property Interest on U.S. Savings Bonds	6.400 4.400	6.400 4.500	6.400 4.500

Tax Type		FY08	FY09	FY10
	Health Care Support	907.289	989.139	1,075.792
Motor Vehicle	Adapted Equipment for Physically Handicapped Persons	0.063	0.065	0.067
Sales Tax	Prescription Medicine, Prosthetic Devices and Physical Aids	322.300	332.000	341.900
Sales Tax	Procurement, Processing or Distribution of Blood or Human Tissue	7.300	7.700	8.200
Individual Income	Exclusion of Employer Contributions for Medical Insurance	520,400	000 000	074.000
Individual Incomo	Premiums and Care Health Savings Accounts	538.400 6.500	603.600 8.500	674.000 9.300
Individual Income Individual Income	Deductibility of Medical Expenses	16.200	19.100	22.500
Insurance Premiums	Health Insurance For State Employees	15.060	16.665	18.270
Insurance Premiums	Hospital, Medical, or Dental Service Companies	1.466	1.509	1.555
	Housing Development	501.300	531.100	563.100
Individual Income	Passive Loss Rules Exception	24.700	25.600	26.200
Individual Income	Deductibility of Home Mortgage Interest	293.800	316.200	340.100
Individual Income	Deductibility of Property Tax on Owner-Occupied Homes	41.500	41.400	41.300
Individual Income	Gain on the Sale of a Personal Residence	127.700	134.100	140.800
Real Property Tax Sales Tax	Homestead Exemption Lodgings of Thirty Days or More	13.600 substantial	13.800 substantial	14.700 substantial
Sales Tax	Loughigs of Thirty Days of Wore	Substantial	Substantial	Substantia
	Income Maintenance	689.160	709.490	725.220
Individual Income	Cancellation of Indebtedness	0.470	0.370	0.270
Individual Income	Job Expenses and Other Miscellaneous Deductions	32.400	34.500	37.000
Individual Income	Standard Deduction	101.700	103.700	105.800
Individual Income	Exclusion of Worker's Compensation Benefits	19.200	19.500	19.700
Individual Income	Exclusion of Public Assistance Benefits	1.600	1.700	1.700
Individual Income	Expanded Low Income Tax Credit	64.600	65.900	67.200
Individual Income	Deductibility of Casualty and Theft Losses	0.990	1.020	1.050
Motor Vehicle	Trade-In Allowance on Used Vehicles	35.000	36.600	37.400
Sales Tax Sales Tax	Food Items	430.000	442.900	451.800 2.000
Special Fuels	Garage or Yard Sales Residential Heating	2.000 1.200	2.000 1.300	1.300
Special Lueis	residential realing	1.200	1.500	1.500
	Intergovernmental Transfers	12,000	12,600	13.200
Individual Income	Exclusion of Income Earned Abroad by US Citizens	12.000	12.600	13.200
	Job Development	147.635	155.635	161.835
Corporation Income	Unemployment Tax Credit	0.015	0.015	0.015
Corporation Income	KREDA Economic Development Credit	15.000	15.500	16.000
Corporation Income	KIDA Economic Development Credit	7.900	8.100	8.300
Corporation Income	KIRA Economic Development Credit	7.000	7.200	7.400
Corporation Income	KJDA Economic Development Credit	9.900 0.120	10.200 0.120	10.500 0.120
Corporation Income Individual Income	Skills Training Investment Tax Credit Employee Stock Ownership Plan Provisions	1.200	1.300	1.300
Individual Income	U.S. Production Activities	8.000	8.200	10.900
Individual Income	Exclusion of Employee Benefits Premiums on Group Term	0.000	0.200	10.500
marriada moomo	Life Insurance, Accident and Disability Insurance	8.700	8.900	9.100
Individual Income	Exclusion of Employee Meals and Lodging on			
	Employer Premises	3.200	3.300	3.500
Individual Income	Credit for Hiring Unemployed	minimal	minimal	minima
Individual Income	Exclusion of Miscellaneous Fringe Benefits	12.300	13.100	13.900
				80.800
Individual Income	Job Development Credit	74.300	79.700	00.000
Individual Income	Job Development Credit	74.300		
	Job Development Credit Military Support	74.300 32.220	33.390	34.650
Individual Income	Job Development Credit Military Support Armed Forces Personnel Benefits and Allowances	74.300 32.220 11.400	33.390 11.800	34.650 12.300
Individual Income Individual Income	Job Development Credit Military Support Armed Forces Personnel Benefits and Allowances Exclusion of GI Bill Benefits	74.300 32.220 11.400 0.920	33.390 11.800 0.990	34.650 12.300 1.050
Individual Income Individual Income Individual Income	Job Development Credit Military Support Armed Forces Personnel Benefits and Allowances Exclusion of GI Bill Benefits Exclusion of Veteran's Disability Benefits	74.300 32.220 11.400 0.920 13.400	33.390 11.800 0.990 13.800	34.650 12.300 1.050 14.400
Individual Income Individual Income Individual Income Inheritance Tax	Job Development Credit Military Support Armed Forces Personnel Benefits and Allowances Exclusion of GI Bill Benefits Exclusion of Veteran's Disability Benefits Benefits Paid to a Beneficiary of Military Personnel Under Certain Retirement Plans	74.300 32.220 11.400 0.920 13.400 minimal	33.390 11.800 0.990	34.650 12.300 1.050 14.400 minima
Individual Income Individual Income Individual Income Inheritance Tax Inheritance Tax	Job Development Credit Military Support Armed Forces Personnel Benefits and Allowances Exclusion of GI Bill Benefits Exclusion of Veteran's Disability Benefits	74.300 32.220 11.400 0.920 13.400	33.390 11.800 0.990 13.800 minimal	34.650 12.300 1.050 14.400 minimal minimal
Individual Income Individual Income Individual Income Inheritance Tax	Military Support Armed Forces Personnel Benefits and Allowances Exclusion of GI Bill Benefits Exclusion of Veteran's Disability Benefits Benefits Paid to a Beneficiary of Military Personnel Under Certain Retirement Plans Benefits Paid by the Federal Government Due to Service in Time of War Military Exemption	74.300 32.220 11.400 0.920 13.400 minimal minimal 6.500	33.390 11.800 0.990 13.800 minimal minimal 6.800	34.650 12.300 1.050 14.400 minimal minimal 6.900
Individual Income Individual Income Individual Income Inheritance Tax Inheritance Tax Motor Vehicle	Military Support Armed Forces Personnel Benefits and Allowances Exclusion of GI Bill Benefits Exclusion of Veteran's Disability Benefits Benefits Paid to a Beneficiary of Military Personnel Under Certain Retirement Plans Benefits Paid by the Federal Government Due to Service in Time of War Military Exemption Natural Resource	74.300 32.220 11.400 0.920 13.400 minimal minimal 6.500 10.580	33.390 11.800 0.990 13.800 minimal minimal 6.800	34.650 12.300 1.050 14.400 minimal minimal 6.900
Individual Income Individual Income Individual Income Inheritance Tax Inheritance Tax Motor Vehicle Individual Income	Military Support Armed Forces Personnel Benefits and Allowances Exclusion of GI Bill Benefits Exclusion of Veteran's Disability Benefits Benefits Paid to a Beneficiary of Military Personnel Under Certain Retirement Plans Benefits Paid by the Federal Government Due to Service in Time of War Military Exemption Natural Resource Deductibility of Excess of Percentage Over Cost Depletion	74.300 32.220 11.400 0.920 13.400 minimal minimal 6.500 10.580 0.330	33.390 11.800 0.990 13.800 minimal minimal 6.800 10.810	34.650 12.300 1.050 14.400 minimal minimal 6.900 11.010
Individual Income Individual Income Individual Income Inheritance Tax Inheritance Tax Motor Vehicle Individual Income Natural Resources	Military Support Armed Forces Personnel Benefits and Allowances Exclusion of GI Bill Benefits Exclusion of Veteran's Disability Benefits Benefits Paid to a Beneficiary of Military Personnel Under Certain Retirement Plans Benefits Paid by the Federal Government Due to Service in Time of War Military Exemption Natural Resource Deductibility of Excess of Percentage Over Cost Depletion Transportation Expense	74.300 32.220 11.400 0.920 13.400 minimal minimal 6.500 10.580 0.330 3.000	33.390 11.800 0.990 13.800 minimal minimal 6.800 10.810 0.360 3.100	34.650 12.300 1.050 14.400 minimal minimal 6.900 11.010 0.360 3.200
Individual Income Individual Income Individual Income Inheritance Tax Inheritance Tax Motor Vehicle Individual Income Natural Resources Natural Resources	Military Support Armed Forces Personnel Benefits and Allowances Exclusion of GI Bill Benefits Exclusion of Veteran's Disability Benefits Benefits Paid to a Beneficiary of Military Personnel Under Certain Retirement Plans Benefits Paid by the Federal Government Due to Service in Time of War Military Exemption Natural Resource Deductibility of Excess of Percentage Over Cost Depletion Transportation Expense Limestone Sold in Interstate Commerce	74.300 32.220 11.400 0.920 13.400 minimal minimal 6.500 10.580 0.330	33.390 11.800 0.990 13.800 minimal minimal 6.800 10.810	34.650 12.300 1.050 14.400 minimal minimal 6.900 11.010
Individual Income Individual Income Individual Income Inheritance Tax Inheritance Tax Motor Vehicle	Military Support Armed Forces Personnel Benefits and Allowances Exclusion of GI Bill Benefits Exclusion of Veteran's Disability Benefits Benefits Paid to a Beneficiary of Military Personnel Under Certain Retirement Plans Benefits Paid by the Federal Government Due to Service in Time of War Military Exemption Natural Resource Deductibility of Excess of Percentage Over Cost Depletion Transportation Expense Limestone Sold in Interstate Commerce Ball Clay, Fluorspar, Lead, Zinc, Tar Sands, Barite, and Stone Used for	74.300 32.220 11.400 0.920 13.400 minimal minimal 6.500 10.580 0.330 3.000 3.100	33.390 11.800 0.990 13.800 minimal minimal 6.800 10.810 0.360 3.100 3.200	34.650 12.300 1.050 14.400 minima minima 6.900 11.010 0.360 3.200 3.300
Individual Income Individual Income Individual Income Inheritance Tax Inheritance Tax Motor Vehicle Individual Income Natural Resources Natural Resources	Military Support Armed Forces Personnel Benefits and Allowances Exclusion of GI Bill Benefits Exclusion of Veteran's Disability Benefits Benefits Paid to a Beneficiary of Military Personnel Under Certain Retirement Plans Benefits Paid by the Federal Government Due to Service in Time of War Military Exemption Natural Resource Deductibility of Excess of Percentage Over Cost Depletion Transportation Expense Limestone Sold in Interstate Commerce	74.300 32.220 11.400 0.920 13.400 minimal minimal 6.500 10.580 0.330 3.000	33.390 11.800 0.990 13.800 minimal minimal 6.800 10.810 0.360 3.100	34.650 12.300 1.050 14.400 minima minima 6.900 11.010 0.360 3.200

Tax Type		FY08	FY09	FY10
Natural Resources	Clay Used in Landfill Construction	0.000	0.000	0.000
	Retirement Support	616.900	636.500	687.500
Individual Income	Net Exclusion of Pension Contributions and Earnings	159.200	157.800	152.300
Individual Income	Exclusion of Social Security Benefits: OASI for Retirees	133.200	137.000	132.300
individual income	Disability Insurance Survivors' Benefits	147.200	149.100	176.700
Individual Income	Deductibility of Individual Retirement Account Contributions	21.800	23.400	26.700
Individual Income	Deductibility of Keogh Plan Contributions	32.800	35.000	38.100
Individual Income	Exclusion of Federal and Military Retirement Income Received	55.000	57.600	60.500
Individual Income	Exclusion of Railroad and Supplemental Railroad Retirement System Benefits	1.300	1.300	1.200
Individual Income	Exclusion of State Employee Pension Benefits and Contributions	54.200	60.200	71.400
Individual Income	Exclusion of Private Pensions and Individual Retirement Accounts	144.400	151.000	159.500
Individual Income	Exclusion of Special Benefits for Disabled Coal Miners	1.000	1.100	1.100
Inheritance Tax	Annuities Under Qualified Retirement Plans	minimal	minimal	minimal
Inheritance Tax	Individual Retirement Accounts	minimal	minimal	minimal
	State and Local Government Support	226 720	225 047	240.250
		326.720	335.847	349.359
Individual Income	Deductibility of State and Local Taxes Other Than Home	04.000	04.000	00.000
	Property Taxes	91.600	91.300	93.800
Individual Income	Precinct Workers	0.100	0.100	0.100
Individual Income	Capital Gains - Eminent Domain	minimal	minimal	minimal
Real Property Tax	Leasehold Interest in Buildings Financed with	0.000	0.400	0.000
D. J.D T.	Industrial Revenue Bonds	2.900	2.100	2.200
Real Property Tax	Property of Local Governments in Neighboring States	0.020	0.020	0.020
Tangible Property Tax		3.900	3.900	3.900
	Property of Local Government in Neighboring States	0.000	0.000	0.000
Sales Tax	State, Cities, Counties and Special Districts	222.000	232.000	242.700
Sales Tax	Rate Increase for School Taxes added to Residential Telephone Bills Water Withdrawal Fees Paid to Kentucky River Authority	5.800	6.000	6.200
Sales Tax	, ,	0.083	0.083	0.083
Special Fuels	Personal Property in Vending Stands Operated by the Blind State and Local Government Use	minimal 0.317	minimal 0.344	minimal 0.356
opeciai i deis	State and Local Government God	0.017	0.044	0.000
	Transportation Industry Support	111.490	117.159	120.636
Gasoline Tax	Aircraft Refund	0.478	0.519	0.536
Gasoline Tax	Watercraft Refund	0.457	0.496	0.512
Gasoline Tax	Bus, Taxicab, and Certain Senior Citizen's Program Refund	0.473	0.513	0.530
Motor Vehicle	Commercial Motor Vehicle Exemption	minimal	minimal	minimal
Motor Vehicle	Large Truck Exclusion	27.000	28.300	28.900
Motor Vehicle	Charter Bus Exemption	0.052	0.054	0.056
Real Property Tax	Intrastate Railroads and Railway Companies	0.022	0.022	0.022
Tangible Property Tax	Intrastate Railroads and Railway Companies	0.175	0.175	0.175
	Interstate Trucks, Tractors, Semi-Trailers and Buses	3.600	3.900	3.900
Tangible Property Tax		4.300	4.300	4.300
Tangible Property Tax		1.400	1.400	1.400
	Federally Documented Vessels	0.460	0.460	0.460
Sales Tax	Sales to Common Carriers Under a Bill of Lading	0.000	0.000	0.000
Sales Tax	Semi-Trailers and Trailers	minimal	minimal	minimal
Sales Tax	Vessels and Maritime Supplies	3.400	3.400	3.400
Sales Tax	Interstate Cargo and Passenger Aircraft, Parts and Supplies	9.600	9.600	9.600
Sales Tax	Locomotives and Rolling Stock	substantial	substantial	substantial
Sales Tax	Jet Fuel	36.000	38.000	40.000
Sales Tax	Repair Parts for Large Trucks	1.700	1.800	1.800
Sales Tax	Charter Bus Repair & Replacement Parts	0.100	0.110	0.120
Special Fuels	Railroad Companies	21.800	23.600	24.400
Special Fuels	Bus, Taxicab and Certain Senior Citizen's Programs Refunds	0.428	0.465	0.480
Special Fuels	Watercraft	0.045	0.045	0.045